









Kamalia Municipal Committee

Energy Audit Report

June 2023

History of the Document

Version	Date	Description
01	May 24, 2023	First Draft
02	June 21, 2023	Final Version

Client Name	Punjab Municipal Development Fund Company (PMDFC)	Contract No.	PK-PMDFC-31821	2-CS-CQS
Assignment	Assignment No-II: Energy Audit & Management		Version	02
Municipal Committee	Kamalia, Punjab		Page 2 of 88	

Disclaimer

World Bank Group creates opportunity for people to escape poverty and improve their lives. It fosters sustainable economic growth in developing countries by supporting private sector development, mobilizing private capital, and providing advisory and risk mitigation services to businesses and governments.

The conclusions and judgments contained in this report should not be attributed to, and do not necessarily represent the views of, World Bank or its Executive Directors, or the countries they represent. World Bank do not guarantee the accuracy of the data in this publication and accept no responsibility for any consequences of their use.

Client Name	Punjab Municipal Development Fund Company (PMDFC)	Contract No.	PK-PMDFC-31821	2-CS-CQS
Assignment	Assignment No-II: Energy Audit & Management		Version	02
Municipal Committee	Kamalia, Punjab		Page 3 of 88	

ACKNOWLEDGEMENT

PITCO express their sincere gratitude to the World Bank & Punjab Municipal Development Fund Company (PMDFC) team for their role in guiding and steering Energy Management and Operation & Maintenance of 16 Selected MCs Services Infrastructure Assets Project Under Punjab Cities Program (PCP). The consultant is grateful to the World Bank-Pakistan for vesting its confidence in the team for carrying out this prominent assignment for the assessment of the existing audits and for identification of energy efficiency interventions and for their full-fledged cooperation and support throughout the study.

The Consultant is also grateful to entire Kamalia Municipal Committee representatives for their support extended during the field study.

Client Name	Punjab Municipal Development Fund Company (PMDFC)	Contract No.	PK-PMDFC-3182	212-CS-CQS
Assignment	Assignment No-II: Energy Audit & Management		Version	02
Municipal Committee	Kamalia, Punjab		Page 4 of 88	

Table of Contents

1 30	JWIWARY	
1.1	BACKGROUND	12
1.2	SCOPE OF WORK	
1.3	PROCESS OF THE ENERGY EFFICIENCY ASSESSMENT AND STRUCTURE OF THE REPORT	12
1.4	Kamalia MC Background	12
1.5	KEY PERFORMANCE INDICATORS	13
1.6	IMPACT OF ENERGY EFFICIENCY INVESTMENT	14
1.7	ENERGY EFFICIENCY RECOMMENDATIONS MATRIX	17
2 W	ATER PUMPS AND DISPOSALS	19
2.1	INVENTORY FOR WATER AND WASTEWATER PUMPING EQUIPMENT	21
2.2	GIS MAP OF WATER PUMPS/TUBEWELLS & WASTEWATER DISPOSALS IN KAMALIA, PUNJAB	
2.3	BASELINE ENERGY CONSUMPTION TREND	
2.4	OBSERVATIONS AND RECOMMENDATIONS	
2.5	PROPOSED RESOURCE EFFICIENCY MEASURES- WATER PUMPS AND DISPOSALS	
	REETLIGHTS	
3.1	INVENTORY	
3.2	GIS MAP	
3.3	BASELINE ENERGY CONSUMPTION TREND	
3.4	Maintenance & Replacement of Streetlights	_
3.5	Observations	_
3.6	ACTION PLAN FOR ENERGY EFFICIENCY MEASURES – STREETLIGHTS	43
4 VE	HICLES	4
4.1	Inventory	45
4.2	BASELINE FUEL CONSUMPTION TREND	46
4.3	MAINTENANCE LOG OF VEHICLES	47
4.4	OBSERVATIONS AND RECOMMENDATIONS	47
5 M	UNICIPAL BUILDINGS	4
5.1	GIS MAP	48
5.2	BUILDING DETAILS	49
5.3	BASELINE ENERGY CONSUMPTION TREND	56
5.4	MAINTENANCE LOGS OF BUILDINGS	
	DLAR ASSESSMENT FOR MC KAMALIA	
6.1	MAIN MC OFFICE BUILDING	_
6.2	Bus Stand	
6.3	Slaughter House	
6.4	MC Mosque	
6.5	RAMZAN BAZAR	
6.6	FIRE BRIGADE	
6.7	NET METERING CONSIDERATION	
-		
	COMMENDED ENERGY EFFICIENCY MEASURES	
7.1	ENERGY EFFICIENCY MEASURES FOR WATER PUMPS & WASTEWATER DISPOSAL SYSTEM	_
7.2	ENERGY EFFICIENCY MEASURES FOR STREETLIGHTS	_
7.3	ENERGY EFFICIENCY MEASURES FOR BUILDINGS	80
8 IN	VESTMENT ESTIMATE (INCLUDING MATERIAL SPECIFICATION/QUANTITIES)	8
Client Na	me Punjab Municipal Development Fund Company (PMDFC) Contract No.	PK-PMDFC-318212-CS-CQS
Assignme		Version 02
iviunicipa	al Committee Kamalia, Punjab	Page 5 of 88

8.	.1	POTABLE WATER PUMP	82
8.	.2	INVESTMENT ESTIMATE (INCLUDING MATERIAL SPECIFICATION/QUANTITIES) STREETLIGHTS	83
8.	.3	INVESTMENT ESTIMATE (INCLUDING MATERIAL SPECIFICATION/QUANTITIES) BUILDINGS	
9	SUN	1MARY OF ENERGY EFFICIENCY MEASURES	85
10	ANN	IEXURES	86

Client Name	Punjab Municipal Development Fund Company (PMDFC)	Contract No.	PK-PMDFC-31821	2-CS-CQS
Assignment	Assignment No-II: Energy Audit & Management		Version	02
Municipal Committee	Kamalia, Punjab		Page 6 of 88	

List of Tables

Table 1: Baseline En	ergy Data		13
Table 2: KPIs for Pot	able Water & Wastewater pumps		13
Table 3: KPIs for Str	eetlights		13
Table 4: KPIs for Bui	ldings		14
Table 5: KPIs for Vel	nicles		14
Table 6: High Priorit	y Measures		17
Table 7: Medium Pr	iority Measures		18
Table 8: Low Priority	/ Measures		18
Table 9: Inventory o	f Tubewells/Water Pumps (Potable Water)		21
	Table of Disposal Works		
NTable 11: Inventor	y of Dewatering Sets		22
Table 12: Baseline E	nergy Consumption Trend		23
	Pumpset Assessment and Billing Data Availability		
	Primary Performance Parameters		
	Secondary Performance Parameters		
Table 15: Compariso	on of Pumpset Efficiency at Existing Conditions ar	nd Duty Point	32
Table 16: Disposal P	erformance Parameters		35
·	mps and Wastewater Disposal System: Recomme		
	Detail of Streetlights	· ·	
•	Streetlight Poles		
Table 20: Metering	of Streetlights		38
_	Operational Streetlights		
Table 22: Baseline E	nergy Consumption Trend		40
Table 23: Streetlight	ts - recommendations for improvement		43
	ventory Detail		
	uel Consumption analysis of MC vehicles		
	el Consumption- logbook data		
Table 27: Fuel Cost			47
Table 28: Buildings'	Details		49
Table 29: Number o	f Heating Units in MC Buildings		50
Table 30: Number o	f Cooling Units in Office Buildings of the MC		51
Table 31: Number o	f Lighting Unit in Office Buildings of the MC		53
Table 32: Energy co	nsumption in Office Buildings		56
Table 33: Cooling Ed	quipment Comparison		58
Table 34: Lighting E	quipment Comparison		58
Table 35: Annual Ur	nits (kWh) Comparison		59
Table 36: Metering	details at MC Kamalia		60
Table 37:Solar Syste	m Requirement		61
Table 38: System Siz	e Calculation with Respect to Area		62
Table 39: Solar Syst	em Requirement		63
Table 40: Solar Syste	em Requirement		64
Table 41: Solar Syste	em Requirement		65
Table 42: Solar Systo	em Requirement		65
Client Name	Punjab Municipal Development Fund Company (PMDFC)	Contract No.	PK-PMDFC-318212-CS-CQS
Assignment Municipal Committee	Assignment No-II: Energy Audit & Management Kamalia Puniah		Version 02

Table 43: Solar System Requirement	66
Table 44: Saving & cost benefit for pumpset replacement	70
Table 45: Saving & cost benefit for pumpset replacement	71
Table 46: Saving & cost benefit for pumpset replacement	72
Table 47: Saving & cost benefit for pumpset replacement	73
Table 48: Saving & cost benefit for pumpset replacement	74
Table 49: Saving & cost benefit for pumpset replacement	75
Table 50: Financial Analysis of installation of capacitors for improvement of Power Factor	76
Table 51: Financial analysis of installation of Smart Meters	77
Table 52: Financial Analysis of Replacement of Non-functional Streetlights	78
Table 53: Financial Analysis of Replacement of Inefficient functional Streetlights	79
Table 54: Replacement of inefficient equipment at office buildings	80
Table 55: Saving & cost benefit analysis	81

Client Name	Punjab Municipal Development Fund Company (PMDFC)	Contract No.	PK-PMDFC-31821	2-CS-CQS
Assignment	Assignment No-II: Energy Audit & Management		Version	02
Municipal Committee	Kamalia, Punjab		Page 8 of 88	

List of Figures

Figure 1: Map for Pumps and Disposal at MC Kamalia	23
Figure 2: Electricity Consumption and Water Production by Pumpsets	26
Figure 3: Energy Consumption Trend for Water Pumps	27
Figure 4: Energy Consumption Trend for Disposal Units	28
Figure 5: Sample pictures from field audit of pumpsets	28
Figure 6: Wastewater Disposal	35
Figure 7: Dewatering Sets	36
Figure 8: Pictures of Streetlights	39
Figure 9: GIS Mapping of street lights in Kamalia MC	40
Figure 10: Energy Consumption trend of Streetlights	41
Figure 11: MC Vehicles	47
Figure 12: Map for Buildings	
Figure 13:Comparison of Electricity Consumption in MC Buildings	
Figure 14: Front View Of Main MC Office Building	61
Figure 15: Aerial View of Main MC Office building	61
Figure 16: Top view of the building section-A	62
Figure 17: Top view of the building section-B	
Figure 18: Location for Installation-A	
Figure 19: Location for Installation-B	62
Figure 20: Location for Installation-C	
Figure 21: Front view of the Bus Stand	
Figure 22: Aerial view of the Bus Stand	
Figure 23: Front view of Slaughterhouse	64
Figure 24: Aerial view of Slaughterhouse	
Figure 25: Aerial View of MC Mosque	
Figure 26: Front view of Ramzan Bazar	
Figure 27: Aerial view of Ramzan Bazar	65
Figure 28: Aerial view of Fire Brigade	
Figure 29: Pakistan Net Metering Application Process	
Figure 30: Picture of proposed LED, Photocell switch and energy meter for streetlights	78

Client Name	Punjab Municipal Development Fund Company (PMDFC)	Contract No.	PK-PMDFC-318212-CS-CQS	
Assignment	Assignment No-II: Energy Audit & Management		Version	02
Municipal Committee	Kamalia, Punjab		Page 9 of 88	

ABBREVIATIONS

AC Air Conditioner

ASD Adjustable speed drive

BHP Brake Horsepower

BOQ Bill of Quantities

CEN Committee for European Standardization

CFL Compact Fluorescent Lamp

CO Chief Officer

CTS Complaint Tracking System

DCS Distributed control system

DISCO Distribution Company

EE Energy Efficiency

ESMAP Energy Sector Management Assistance Program

GHG Green House Gases

Geographical Information System

GOPb Government of Punjab
GST General Sales Tax
HP Horsepower

ICB International competitive bidding

ID Internal Diameter

IES Illuminating Engineering Society

IPCC Intergovernmental Panel on Climate Change

KPI Key Performance Indicator
LED Light Emitting Diode
MC Municipal Committee

N/A Not availableNG Natural GasNRV No Return Valve

O&M Operation and Maintenance

OD Outer Diameter
PCP Punjab Cities Program

PF Power Factor

PHED Public Health Engineering Department

PKR Pakistani Rupee

PMDFC Punjab Municipal Development Fund Company

PMS Performance Management System

Pump setPump + MotorQAQuality AssuranceRPMRevolutions per minuteSOPStandard Operating ProcedureTMATehsil Municipal Authority

TWEIP Tubewell Efficiency Improvement Project

USAID United States Agency for International Development

USD US Dollar \$
WBG World Bank Group
WD Wheel Drive

Client Name	Punjab Municipal Development Fund Company (PMDFC)	Contract No.	PK-PMDFC-31821	.2-CS-CQS
Assignment	Assignment No-II: Energy Audit & Management		Version	02
Municipal Committee	Kamalia, Punjab		Page 10 of 88	

UNITS OF MEASUREMENTS

Description	UOM
Ampere	А
Calorific value	CV
Days	d
GCV	Gross Calorific Value
NCV	Net Calorific Value
Hours	h
Horsepower	НР
Hertz	Hz
Kilogram	Kg
Kilo Volt Amperes	kVA
Kilo Watt-hour	kWh
Liters	L
Cubic Meter	m³
Meter	m
Pressure	Bar, PSI
Power Factor	PF
Parts per million	ppm
Revolutions Per Minute	rpm
Voltage	V
Year(s)	У
Pakistani Rupee	PKR
millimeter	mm

CONVERSION FACTORS

Parameters	Unit	Value	Source
Emission factor Petrol	tonne CO₂/GJ	0.0561	IPCC Default Value
Emission factor Diesel	tonne CO₂/GJ	0.0741	IPCC Default Value
Emission factor Natural Gas	tonne CO₂/GJ	0.0631	IPCC Default Value
Emission factor Grid	tonne CO ₂ /GJ	0.5823	Determined based on the power generation and fuel consumption data provided in Pakistan Energy Yearbook-2017-18

BASELINE PARAMETERS

Parameters	Unit	Value	Source
Costs			
• Petrol	PKR/liter	272.00	Shell Pakistan
• Diesel	PKR/liter	293.00	Shell Pakistan
Exchange Rate	te PKR/US\$ 280.20 State Ban		State Bank of Pakistan,
			Average rate for March 2023

Client Name	Punjab Municipal Development Fund Company (PMDFC)	Contract No.	PK-PMDFC-3182	12-CS-CQS
Assignment	Assignment No-II: Energy Audit & Management		Version	02
Municipal Committee	Kamalia, Punjab		Page 11 of 88	

1 Summary

1.1 Background

The Punjab Cities Program (PCP) is a World Bank-funded hybrid of Program for Results (PforR) and Investment Project Financing (IPF) operation. It is a USD 200 million 5 years (2018 -2023) program supporting 16 cities in Punjab. The main objective of the program is to strengthen the performance of participating Municipal Committees/Corporations (MCs), focusing on urban management and improvement of municipal infrastructure for satisfactory service delivery.

Under the PforR (Window-1) the Performance Based Grants (PBGs) are being provided to the MCs of the 16 selected cities for investments in municipal infrastructure and services.

The IPF (Window-2) is supporting provincial government agencies i.e. Local Government & Community Development Department (LG&CDD), Punjab Local Government Board (PLGB), Punjab Municipal Development Fund Company (PMDFC), and PFC Unit of Finance Department (FD).

1.2 Scope of work

As per the scope of work specified in the Terms of Reference of the project, the Consultant is required to:

- a) develop a detailed work program for carrying out the works immediately after mobilizing
- b) prepare an inventory of relevant assets owned/operated by the MC, including municipal buildings, vehicles, streetlights, and water-supply/wastewater disposal pumps
- c) collect additional information on location (where applicable), performance and energy consumption analysis, estimation of expenditure incurred
- d) provide detailed information for each asset, and an overall inventory and analytical report discussing key performance indicators
- e) identify energy saving opportunities, and provide saving potential (in energy and monetary terms) for each opportunity, estimated investment costs and return on investments, engineering plans, and Bill of Quantities, as needed.

1.3 Process of the Energy Efficiency Assessment and Structure of the Report

During the information and data gathered during the on-site assessment, detailed analysis was carried out to determine the baseline energy consumption, energy efficiency of pumpsets, fuel consumption by vehicles and developed KPI's for pumpsets, streetlights, vehicles and buildings. Based on this analysis several energy efficiency measures have been identified and summary of potential savings for each measure (in energy and monetary terms) along with estimated investment costs and payback period is given in Section 6.

1.4 Kamalia MC Background

The historical city of Kamalia is situated at the bank of river Ravi. The history discloses that the town was established prior to the times of Alexander the great. Preliminary it was named as Kot Kamal in the honour of the most prominent personality Kamal Khan who was the head of the Lakhera Kalan of Kharals. It is one of the oldest cities in the Punjab Province having an old mosque of Jahangiri period. It has many historical places like shrine of Hazrat Baba Fazil Dewan, Dargahi Shah, Syed Shabbir Ahmed Shah of Dholar Sharif, Saint of Qdir Bakhsh Sharif. The land of the Tehsil is plane and most of land is under cultivation. The land is very fertile, wheat, sugar cane, rice and cotton etc. are the main crops of the Tehsil. Generally, the inhabitants of Tehsil are agriculturists while the business of poultry in the shape of poultry forms in different part of Tehsil is graded at No. 2 in the whole Punjab. Furthermore, the city of Kamalia is famous at the national level due to its Khaddar and handmade carpets.

Client Name	Punjab Municipal Development Fund Company (PMDFC)	Contract No.	PK-PMDFC-31821	2-CS-CQS
Assignment	Assignment No-II: Energy Audit & Management		Version	02
Municipal Committee	Kamalia, Punjab		Page 12 of 88	

The Administration consists of Chief Officer and 4 Municipal Officers to provide basic services to its customers i.e., town planning, water supply, sewerage, streetlights, roads, regulate markets, issue permits and licenses etc. The Kamalia MC has the following management.

Sr. No.	Name of Officer	Designation
1	Mr. Tahir Farooq	Chief Officer
2	Mr. Umer Nawaz Khan*	Municipal Officer (Infrastructure)
3	Mr. Muhammad Zohair	Municipal Officer (Regulation)
4	Mr. Hafiz Masood jillani	Municipal Officer (Finance)
5	Mr. Asad Ali	Municipal Officer (Planning)

^{*}Main Focal Person in the MC for the energy audit exercise

1.4.1 Baseline Energy Consumption of Kamalia

The table given below provides a synopsis of electricity consumed by tubewells, wastewater disposals, MC buildings, streetlights, and fuel consumption of MC Vehicles in Kamalia, Punjab.

Table 1: Baseline Energy Data

Particulars	Unit	Value
Electrical energy used by Tubewells ¹	kWh/year	583,734
Electrical energy used by Wastewater Disposal ²	kWh/year	356,246
Electrical energy used in Buildings ³	kWh/year	34,568
Electrical energy used by Streetlights ⁴	kWh/year	10,926
Diesel used by Vehicles	liter/year	32,508

1.5 Key Performance Indicators

Key Performance Indicators (KPIs) are measurable values that demonstrate how effectively a system is achieving its key intended objectives. Key performance indicators of potable water, wastewater, streetlights, vehicles and buildings are tabulated in the following sections.

1.5.1 Potable Water & Wastewater Pumps

Table 2: KPIs for Potable Water & Wastewater pumps

Sr. No.	Description	Unit	KPI
1	Energy Density of Potable Water Production	(kWh/m3)	0.17
2	Energy Density of Wastewater Disposal	(kWh/m3)	0.05
3	Energy Density of Wastewater Treatment	(kWh/m3)	No wastewater treatment is carried out
4	Energy Cost for Potable Water Production	(PKR/m3)	7.43
5	Energy Cost for Wastewater Disposal	(PKR/m3)	2.04
6	Energy Cost for Wastewater Treatment	(PKR/m3)	No wastewater treatment is carried out

1.5.2 Streetlights

Table 3: KPIs for Streetlights

	Table 5. Kris for Streeting its		
Sr. No.	Description	Unit	KPI
1	Average electricity consumed per kilometer of lit roads	(kWh/km)	176
2	Average electricity consumed per light pole/fixture	(kWh/year/ fixture)	6
3	Average cost of purchase of (i) pole/fixture and (ii) lighting equipment	PKR/Pole	46,977

¹Based on 12-month historical billing data

⁴Based on 12-month historical billing data

Basea on 12 month	notorical oning data				
Client Name	Punjab Municipal Development Fund Company (PMDFC)	Contract No.	PK-PMDFC-31821	.2-CS-CQS	
Assignment	Assignment No-II: Energy Audit & Management		Version	02	
Municipal Committee	Kamalia, Punjab		Page 13 of 88		

²Based on 12-month historical billing data

³Based on 12-month historical billing data

Sr. No.	Description	Unit	KPI
		PKR/Lighting Equipment	41,841
4	Average cost of installation of (i) pole/fixture and (ii) lighting equipment	PKR/Pole	1,254
		PKR/Lighting Equipment	370
5	Average annual maintenance costs	(PKR)	47,309
6	Average daily duration of operation	(Hour)	12.0
7	Average energy costs per kilometer of lit roads	(PKR/km)	7,929
8	Average energy costs per light pole/fixture	(PKR/ fixture)	248
9	Number and percentage of failed public lights		94%

1.5.3 Buildings

Table 4: KPIs for Buildings

Sr. No	Description	Unit	КРІ
1	Municipal Buildings Electricity Consumption	(kWh/m²)	2.42
2	Municipal Buildings Heat Consumption	(kWh/m²)	0.05
3	Average Energy Cost of Heating	(PKR/m ²)	2
4	Average Energy Cost of Cooling	(PKR/m ²)	38
5	Average Energy Cost of Lighting	(PKR/m²)	31

1.5.4 Vehicles

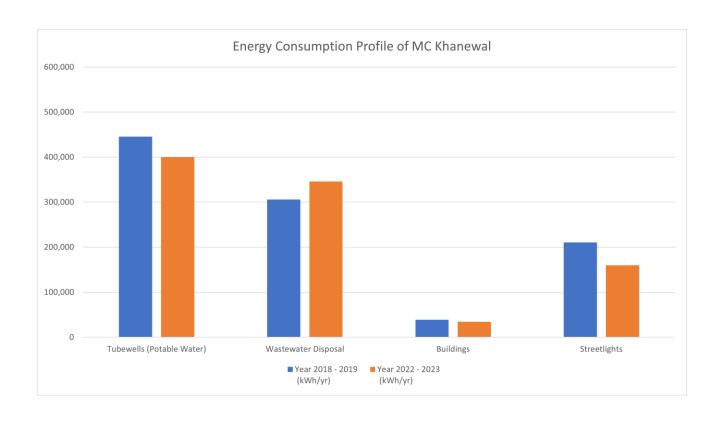
Table 5: KPIs for Vehicles

Sr. No	Description	Unit	КРІ
1	Fuel consumption for staff transport vehicles	km/Liter	Cannot be Determined
2	Fuel consumption for solid/liquid waste transport	km/Liter	5.01
3	Expenditure on fuel for staff transport vehicles	PKR/km	Cannot be Determined
4	Expenditure on fuel for solid/liquid waste transport	PKR/km	58

1.6 Impact of Energy Efficiency Investment

The following section provides an overview of the performance of various asset groups, compared to their performance assessed during the baseline audit in 2019, to gauge the impact of various energy efficiency investments carried out by the MC.

Client Name	Punjab Municipal Development Fund Company (PMDFC)	Contract No.	PK-PMDFC-31821	.2-CS-CQS
Assignment	Assignment No-II: Energy Audit & Management		Version	02
Municipal Committee	Kamalia, Punjab		Page 14 of 88	



Client Name	Punjab Municipal Development Fund Company (PMDFC)	Contract No.	PK-PMDFC-31821	2-CS-CQS
Assignment	Assignment No-II: Energy Audit & Management		Version	02
Municipal Committee	Kamalia, Punjab		Page 15 of 88	

		Operational Assets		Energy Cor	nsumption	Actual Energy Savings (kWh/yr)	y gs KPI		
Sr. #	Parameter	Year 2018 - 2019	Year 2022 - 2023	Year 2018 - 2019 (kWh/yr)	Year 2022 - 2023 (kWh/yr)	kWh/yr	Year 2018 - 2019	Year 2022 - 2023	Comments
1	Tubewells (Potable Water)	13	13	798,248	583,734	214,514	0.16 kWh/m3	0.17 kWh/m3	Replacement of 7 Pumpsets was recommended based on the assessment carried out in 2019. The MC has not undertaken replacement of any proposed pumpsets by the Consultant however, MC has installed 1 pumpset at a new place. It should be noted that the newly installed pumpset was found nonoperational during the current audit. Although, the overall energy consumption of the water supply has reduced, the energy consumption per cubic meter of water supply has increased.
2	Wastewater Disposal	6	6	401,943	356,246	45,697	0.06 kWh/m3	0.05 kWh/m3	No recommendation for replacement of assets was proposed in the previous assessment. However, the Consultant had recommended the MC to undertake repair and maintenance of its existing assets. As seen from the KPI, the overall energy consumption per cubic meter of wastewater disposed has decreased.
3	Buildings	4	6	38,701	34,568	4,133	2.71 kWh/m2	2.42 kWh/m2	General bus stand building and Ramzan Bazar were not included in the previous assessment, therefore, for the purpose of this comparison, the energy consumption of these buildings has not been considered in the overall energy consumption and KPI calculations.

Client Name	Punjab Municipal Development Fund Company (PMDFC)	Contract No.	PK-PMDFC-3182	12-CS-CQS
Assignment	Assignment No-II: Energy Audit & Management		Version	02
Municipal Committee	Kamalia, Punjab		Page 16 of 88	

		Operational Assets		Energy Consumption		Actual Energy Savings (kWh/yr)	КРІ		
Sr. #	Parameter	Year 2018 - 2019	Year 2022 - 2023	Year 2018 - 2019 (kWh/yr)	Year 2022 - 2023 (kWh/yr)	kWh/yr	Year 2018 - 2019	Year 2022 - 2023	Comments
4	Streetlights	148	128	318,671	10,926	307,745	7,509 kWh/km	176 kWh/km	Based on the previous assessment, there were only 148 MC owned operational lights with an average consumption of 2,153kWh/light/annum, whereas currently there are 128 operational lights with average energy consumption of 85kWh/light/annum. The energy consumption per light fixture of MC has reduced drastically.

1.7 Energy Efficiency Recommendations Matrix

For all municipalities, the recommended EE measures are categorized into high, medium and low priority measures. High priority EE measures are those which shall be implemented immediately (within 1 year) to meet the baseline demand, medium term measures may be implemented in the near future (within 2-3 years' time) and low priority measures may be implemented in the remote future (within 3-5 years' time).

1.7.1 Energy Efficiency Recommendations Matrix

Table 6: High Priority Measures

High Priority Energy Efficiency Measure	Electricity Saving	Investment Cost	Investment Cost	Monetary Savings	Monetary Savings	Simple Payback	Annual Emission Reduction
	kWh/y	US \$	PKR	US \$/y	PKR/y	Months	tCO₂/y
Replacement of Pumpset at (Nadar Anad (Ravi Town) - Unique ID: 81206105)	21,451	5,245	1,469,684	3,445	965,296	18	11
Replacement of Pumpset at (Mai Khanwali chungi - Unique ID: 81206106)	33,531	5,245	1,469,684	5,385	1,508,899	12	17
Replacement of Pumpset at (Bhalla Chowk - Unique ID: 81206114)	6,397	5,245	1,469,684	1,027	287,874	61	3
Replacement of Pumpset at (Mohallah Dulma Thattha - Unique ID: 81206118)	6,929	5,245	1,469,684	1,113	311,822	57	3
Replacement of Pumpset at (Fazal Deewan No. 2 - Unique ID: 81206119)	11,390	5,245	1,469,684	1,829	512,537	34	6
Replacement of Pumpset at (MC office No. 2 (Park) - Unique ID: 81206122)	19,709	3,794	1,063,000	3,165	886,897	14	10
Replacement/Installation of Capacitors	Not Quantifiable	900	252,180	Not Quantifiable	Not Quantifiable	Not Quantifiable	Not Quantifiable
Installation of LEDs at all non-functional MC operated streetlights	Not Quantifiable	337,520	94,572,972	Not Quantifiable	Not Quantifiable	Not Quantifiable	Not Quantifiable
Replacement of inefficient equipment in the buildings	30,903	1,831	512,950	4,963	1,390,634	4	15
Total:	130,310	370,270	103,749,521	20,928	5,863,958		65

Client Name	Punjab Municipal Development Fund Company (PMDFC)	Contract No.	PK-PMDFC-31821	2-CS-CQS
Assignment	Assignment No-II: Energy Audit & Management		Version	02
Municipal Committee	Kamalia, Punjab		Page 17 of 88	

Table 7: Medium Priority Measures

Medium Priority Energy Efficiency Measure	Electricity Saving	Investment Cost	Investment Cost	Monetary Savings	Monetary Savings	Simple Payback	Annual Emission Reduction
	kWh/y	US\$	PKR	US \$/y	PKR/y	Months	tCO₂/y
Replacement of existing MC operated non efficient streetlights with LEDs	1,226	729	204,244	197	55,188	44	1
Total:	1,226	729	204,244	197	55,188	44	1

Table 8: Low Priority Measures

Low Priority Energy Efficiency Measure	Water Savings m ³ /y	Investment Cost US \$	Investment Cost PKR	Monetary Savings US \$/y	Monetary Savings PKR/y	Simple Payback Months	Annual Emission Reduction tCO ₂ /y
Installation of Flow meters integrated with a centralized DCS system	40,633	30,000	8,406,000	0	0	0	Not Quantifiable
Total:	40,633	30,000	8,406,000	0	0	0	0

Client Name	Punjab Municipal Development Fund Company (PMDFC)	Contract No.	PK-PMDFC-31821	2-CS-CQS
Assignment	Assignment No-II: Energy Audit & Management		Version	02
Municipal Committee	Kamalia, Punjab		Page 18 of 88	

2 Water Pumps and Disposals

Kamalia MC has fifteen (15) tubewells for groundwater, all of which are manually operated. Out of these, 12 pumpsets were found to be in working condition.

The MC has three (3) disposal station having fifteen (15) pumps. Out of these, 6 pumpsets were found to be in working condition. The pumps are used to dispose the wastewater to the nearby drain. There are five (5) dewatering sets in the MC. All of these dewatering sets are functional. No record of their fuel consumption and operational hours is being maintained by the MC.

During the onsite audits, inventories of all water supply and disposal pumps installed/operated by the MCs were developed, which carried details of GPS Location/geo-tag, primary function (classification between water and wastewater pumps) and name plate data of each pump-motor set, where available (see Section 2.1 for details). The audit team recorded details of design parameters for each pumpset, such as pump efficiency at design flow and head, pump performance curve, motor rated power, motor efficiency at design load, motor power factor at full load from the plates if attached or legible; it performed field performance tests for each pumpset starting with measurement of flow, static water level & pumping water level; furthermore, the draw down, system head and frictional losses were also computed; the team also measured motor power factor, power inputs (Volts, Power Factor, Amperes and Kilowatts), motor & bearing vibrations, motor winding and bearing temperature.

The team was unable to

- (i) Determine site load (water demand) and its comparison with pump capacities due to unavailability of relevant data.
- (ii) Determine system resistance and duty point on four (4) operational sites since the Sluice valves were either jammed or broken.
- (iii) Undertake assessment of the following pumpsets due to non-functional motor and non-availability of electrical supply
 - 1. Zeeshan Colony (Unique ID: 81206108)
 - 2. Beron Kamalia (Unique ID: 81207771)
- (iv) Undertake assessment of the following pumpset as there was no suitable space available to install ultrasonic flowmeter
 - 1. MC office No. 1 (Unique ID: 81206121)
- (v) Undertake assessment of the following disposal stations due to non-functional motor
 - 1. Zeeshan Colony (Unique ID: 81200110-B)
 - 2. Zeeshan Colony (Unique ID: 81200110-D)
 - 3. Zeeshan Colony (Unique ID: 81200110-E)
 - 4. Zeeshan Colony (Unique ID: 81200110-F)
 - 5. Nawaz Sharif Park (Unique ID: 81206104-C)
 - 6. Islam Pura Chungi No. 6 (Unique ID: 81206115-A)
 - 7. Islam Pura Chungi No. 6 (Unique ID: 81206115-D)
- (vi) Undertake assessment of the following disposal stations due to non-availability of the water in the well
 - 1. Zeeshan Colony (Unique ID: 81200110-A)
 - 2. Zeeshan Colony (Unique ID: 81200110-C)

Client Name	Punjab Municipal Development Fund Company (PMDFC)	Contract No.	PK-PMDFC-31821	.2-CS-CQS
Assignment	Assignment No-II: Energy Audit & Management		Version	02
Municipal Committee	Kamalia, Punjab		Page 19 of 88	

Based on the analysis of collected and measured data, pumpset efficiencies were calculated at the current operating conditions; detail is given in Section 2.4. In light of the field audit and energy efficiency analysis, energy saving opportunities have been identified which are discussed in Section 2.5. However, it should be noted that while the efficiencies of the pumpsets are based on field operating conditions, recommendations concerning their replacement (where applicable) are open to discussion with PMDFC, as other factors may also impact their operational efficiency.

Client Name	Punjab Municipal Development Fund Company (PMDFC)	Contract No.	PK-PMDFC-31821	2-CS-CQS
Assignment	Assignment No-II: Energy Audit & Management		Version	02
Municipal Committee	Kamalia, Punjab		Page 20 of 88	

2.1 Inventory for water and wastewater pumping equipment

The detailed inventory for tubewells, wastewater disposals and dewatering sets is tabulated below.

2.1.1 Tubewells

Table 9: Inventory of Tubewells/Water Pumps (Potable Water)

Sr. No.	Unique ID	Location	Meter Reference No	Existing Pump Type	Pump Manufacturer	Year of Pump Manufacturing	Motor Manufacturer	Year of Motor Manufacturin g	Latitude	Longitude
1	81206113	Jhand Shah	27-13371-2523280	Turbine	Flow Pak	2009	Siemens	2009	30.726083	72.638136
2	81206114	Bhalla Chowk	24-13371-5501403	Turbine	KSB	2015	Siemens	2015	30.726315	72.631146
3	81206116	Islam Pura Chungi No. 6	24-13371-5500604	Turbine	KSB	2015	Siemens	2015	30.726786	72.639384
4	81206117	Muhallah Fazal Deewan (Allah Wali Masjid)	24-13371-5501504	Turbine	KSB	2015	Siemens	2015	30.720597	72.647085
5	81206119	Fazal Deewan No. 2	27-13371-2521620	Turbine	HMA	2015	Siemens	2015	30.72362	72.648493
6	81206120	Fazal Deewan No. 1	24-13371-5501503	Turbine	KSB	2015	Siemens	2015	30.723188	72.648909
7	81206121	MC office No. 1	21-13371-1341302	Turbine	Ittefaq Pumps	2010	Siemens	2010	30.724942	72.648757
8	81206122	MC office No. 2 (Park)	27-13371-2522120	Turbine	KSB	2010	Siemens	2010	30.725533	72.649473
9	81206105	Nadar Anad (Ravi Town)	24-13371-5501703	Turbine	KSB	2015	Siemens	2015	30.729168	72.661932
10	81206106	Mai Khanwali chungi	24-13371-5500204	Turbine	KSB	2015	Siemens	2015	30.735599	72.649949
11	81206118	Mohallah Dulma Thattha	24-13371-5500406	Turbine	KSB	2015	Siemens	2015	30.717783	72.658648
12	81206108	Zeeshan Colony	No-Meter	Turbine	Flowpak	2008	Siemens	2008	30.737243	72.644922
13	81206109	Zeeshan Colony OHR	27-13371-2522280	Turbine	Flow Pak	2009	Siemens	2009	30.737093	72.644465
14	81207771	Beloon Kamalia	No-Meter	Turbine	KSB	2021	Siemens	2021	30.737898	72.630033
15	81206112	Bahlol wala	24-13371-5501303	Turbine	KSB	2015	Siemens	2015	30.73136	72.63966

2.1.2 Disposal Works

Table 10: Inventory Table of Disposal Works

Sr. No.	Unique ID	Location	Meter Reference No	Existing Pump Type	Pump Manufacturer	Pump Capacity (Cusec)	Motor Manufacturer	Motor Capacity (HP)	Latitude	Longitude
1	81206104-A	Nawaz Sharif Park	24-13371-5500405	Centrifugal	KSB	5	Siemens	60	30.712282	72.674769
2	81206104-B	Nawaz Sharif Park	24-13371-5500405	Centrifugal	KSB	5	Siemens	60	30.712282	72.674769
3	81206104-C	Nawaz Sharif Park	24-13371-5500405	Centrifugal	KSB	5	Siemens	N/A	30.712282	72.674769
4	81206104-D	Nawaz Sharif Park	24-13371-5500405	Centrifugal	KSB	5	Siemens	N/A	30.712282	72.674769
5	81200110-A	Zeeshan Colony	27-13371-2522420	Centrifugal	KSB	5	Siemens	60	30.712282	72.674769
6	81200110-B	Zeeshan Colony	27-13371-2522420	Centrifugal	KSB	5	Siemens	60	30.712282	72.674769
7	81200110-C	Zeeshan Colony	27-13371-2522420	Centrifugal	KSB	5	Siemens	N/A	30.712282	72.674769
8	81200110-D	Zeeshan Colony	27-13371-2522420	Centrifugal	KSB	5	Siemens	N/A	30.712282	72.674769
9	81200110-E	Zeeshan Colony	27-13371-2522420	Centrifugal	Beco	2	Beco Newman	25	30.737915	72.642078
10	81200110-F	Zeeshan Colony	27-13371-2522420	Centrifugal	KSB	4	Siemens	40	30.737915	72.642078
11	81206115-A	Islam Pura Chungi No. 6	24-13371-5501500 24-13371-5501502	Centrifugal	KSB	4	Siemens	40	30.737915	72.642078

Client Name	Punjab Municipal Development Fund Company (PMDFC)	Contract No.	PK-PMDFC-31821	.2-CS-CQS
Assignment	Assignment No-II: Energy Audit & Management		Version	02
Municipal Committee	Kamalia, Punjab		Page 21 of 88	

Sr. No.	Unique ID	Location	Meter Reference No	Existing Pump Type	Pump Manufacturer	Pump Capacity (Cusec)	Motor Manufacturer	Motor Capacity (HP)	Latitude	Longitude
12	81206115-B	Islam Pura Chungi No. 6	24-13371-5501500 24-13371-5501502	Submersible	KSB	1	KSB	10	30.737915	72.642078
13	81206115-C	Islam Pura Chungi No. 6	24-13371-5501500 24-13371-5501502	Submersible	KSB	1	KSB	10	30.737915	72.642078
14	81206115-D	Islam Pura Chungi No. 6	24-13371-5501500 24-13371-5501502	Centrifugal	KSB	5	Siemens	50	30.737915	72.642078
15	81206115-E	Islam Pura Chungi No. 6	24-13371-5501500 24-13371-5501502	Centrifugal	KSB	5	Siemens	73.7	30.72003	72.636999

2.1.3 Dewatering Sets

NTable 11: Inventory of Dewatering Sets

Sr. No.	Unique ID	Location	Quantity	Latitude	Longitude
1	51706247 A	MC Building	2	30.725419	72.648650
2	51706247 B	Near Jamia Masjid Al-Noor, Pirshah	1	30.729653	72.645561
3	51706247 C	Railway road	1	30.728628	72.633164
4	51706247 D	Near City Hospital	1	30.724628	72.634628

Client Name	Punjab Municipal Development Fund Company (PMDFC)	Contract No.	PK-PMDFC-31821	2-CS-CQS
Assignment	Assignment No-II: Energy Audit & Management			
Municipal Committee	Kamalia, Punjab		Page 22 of 88	

2.2 GIS Map of water pumps/Tubewells & wastewater disposals in Kamalia, Punjab

GIS Map indicating location of tubewells, wastewater disposals and dewatering sets is shown in figure below. The red points show the tubewells spread across the MC and the black color is assigned to disposal works.

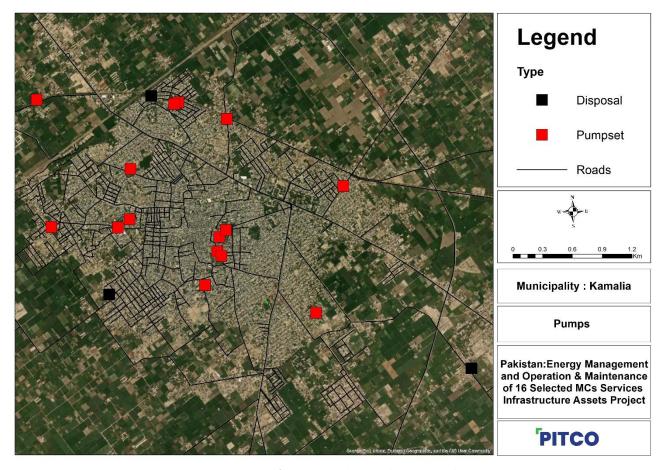


Figure 1: Map for Pumps and Disposal at MC Kamalia

2.3 Baseline Energy Consumption Trend

The electricity consumed by tubewells & wastewater disposals is as follows.

Table 12: Baseline Energy Consumption Trend

Particulars	Unit	Value
Electrical energy used by Tubewells (Potable Water)	kWh/y	583,734
Electrical energy used by Wastewater Disposal	kWh/y	356,246
Electrical energy used (Total)	kWh/y	939,980

Client Name	Punjab Municipal Development Fund Company (PMDFC)	Contract No.	PK-PMDFC-31821	2-CS-CQS
Assignment	Assignment No-II: Energy Audit & Management		Version	02
Municipal Committee	Kamalia, Punjab		Page 23 of 88	

A comparison of current electricity consumption by the MC's water supply and disposal assets compared to results of the energy audit activity carried out in 2019, is presented in the following table:

		Operational Assets		Energy Consumption		Actual Energy Savings (kWh/yr)	К	PI	
Sr. #	Parameter	Year 2018 - 2019	Year 2022 - 2023	Year 2018 - 2019 (kWh/yr)	Year 2022 - 2023 (kWh/yr)	kWh/yr	Year 2018 - 2019	Year 2022 - 2023	Comments
1	Tubewells (Potable Water)	13	13	798,248	583,734	214,514	0.16 kWh/m3	0.17 kWh/m3	Replacement of 7 Pumpsets was recommended based on the assessment carried out in 2019. The MC has not undertaken replacement of any proposed pumpsets by the Consultant however, MC has installed 1 pumpset at a new place. It should be noted that the newly installed pumpset was found nonoperational during the current audit. Although, the overall energy consumption of the water supply has reduced, the energy consumption per cubic meter of water supply has increased.
2	Wastewater Disposal	6	6	401,943	356,246	45,697	0.06 kWh/m3	0.05 kWh/m3	No recommendation for replacement of assets was proposed in the previous assessment. However, the Consultant had recommended the MC to undertake repair and maintenance of its existing assets. As seen from the KPI, the overall energy consumption per cubic meter of wastewater disposed has decreased.

Replacement of 7 Pumpsets was recommended based on the assessment carried out in 2019. The MC has not undertaken replacement of any proposed pumpsets by the Consultant however, MC has installed 1 pumpset at a new place. A discussion on each newly installed asset is presented below:

Client Name	Punjab Municipal Development Fund Company (PMDFC)	Contract No.	PK-PMDFC-31821	.2-CS-CQS
Assignment	Assignment No-II: Energy Audit & Management		Version	02
Municipal Committee	Kamalia, Punjab		Page 24 of 88	

Beron Kamalia - Unique ID (81207771)								
Energy Consumption as per 2019 Energy Audit	Energy Consumption as per 2023 Energy Audit							
N/A	0 kWh							
KPI as per 2019 Energy Audit	KPI as per 2023 Energy Audit							
N/A	N/A							
Energy Consumption (kWh) 1 1 (WW) 1 1 (WW) 1 1 OUT	KPI 0.2 0.2 (mu) 0.1 (

Comments:

New pumpset has been installed at this site. No KPI and billing calculations have been presented for the 2023 audit, as this pumpset was found non-operational during the current audit and MC is not currently receiving the bills against this connection. There was no baseline data for the previous audit as this pumpset has been installed at a new site.

Client Name	Client Name Punjab Municipal Development Fund Company (PMDFC) Contract No.				
Assignment	Assignment No-II: Energy Audit & Management		Version	02	
Municipal Committee	Page 25 of 88				

2.4 Observations and Recommendations

The share of each pumpset in the total water generation and total electricity consumption is illustrated in the figure below.

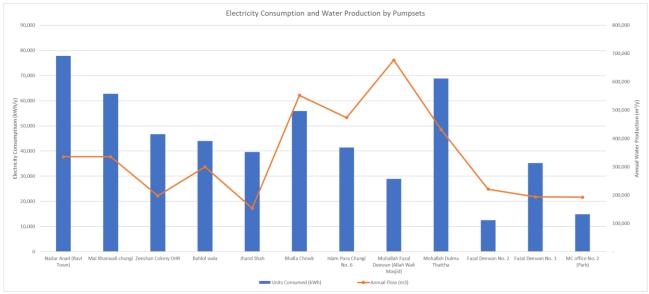
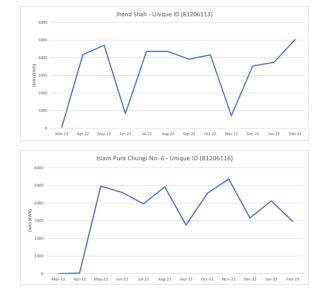


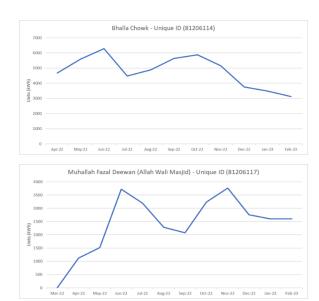
Figure 2: Electricity Consumption and Water Production by Pumpsets

It should be noted that the values for total water production are based on the instantaneous measurement of flow during the on-site visit as the MC does not record the total water production by the pumpsets. Furthermore, only those pumpsets have been included in the above graph for which pump performance could be carried out and complete billing details were available.

2.4.1 Monthly Energy profiles of all Potable Water Pumps and Disposal Sites

The energy consumption trends provided here are based on utility bills provided by the MC. The bills were provided by the MC for all operational sites.





Client Name	Punjab Municipal Development Fund Company (PMDFC)	Contract No.	PK-PMDFC-31821	2-CS-CQS
Assignment	Assignment No-II: Energy Audit & Management		Version	02
Municipal Committee	Page 26 of 88			

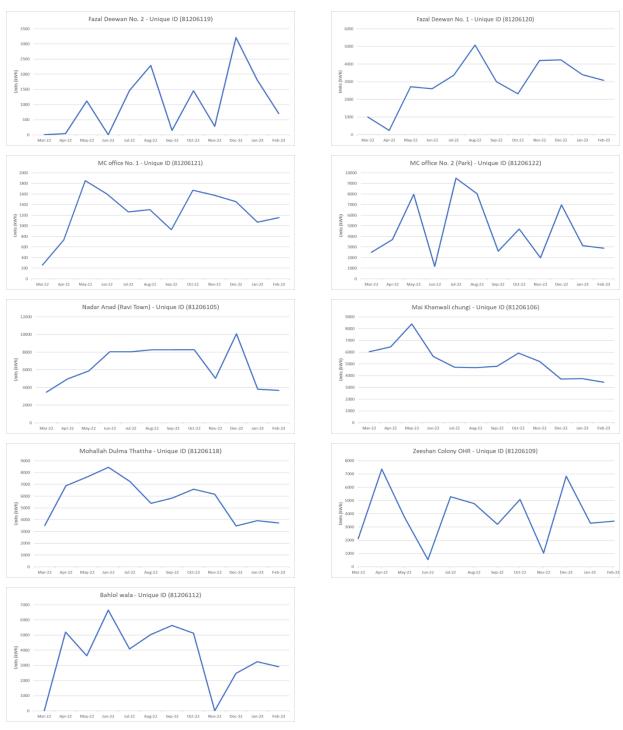



Figure 3: Energy Consumption Trend for Water Pumps





Client Name	Punjab Municipal Development Fund Company (PMDFC)	PK-PMDFC-318212-CS-CQS		
Assignment Assignment No-II: Energy Audit & Management				02
Municipal Committee Kamalia, Punjab				



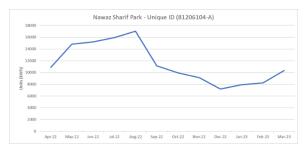


Figure 4: Energy Consumption Trend for Disposal Units

2.4.2 Performance of Water Pumping System

Kamalia MC has fifteen (15) tubewells for groundwater, all of which are manually operated. Out of these, 12 pumpsets were found to be in working condition.

Performance evaluation of pumpsets could be carried out at only 12 locations due to the reasons specified under section 2. Performance analysis was carried out for the operational tubewells, by simultaneous measurement of flow and electrical consumption. The list of audit equipment used by the Consultant is attached as Annexure 2. Since the Sluice valves at several pumping stations were either jammed or broken, it was not possible to determine system resistance and/or assess the pumpset performance at its duty point. Nevertheless, the purpose of the energy audit is to evaluate the energy consumption of MC's water supply network based on their actual/existing working condition. Therefore, any measurements made by altering the actual field operating mode/conditions will not be a true representation of the energy consumption of assets.

Pumps with efficiencies of 55% or higher are deemed satisfactory in terms of performance while those below 55% are recommended for replacement. This approach is based on the methodology adopted by the Consultant for the audits conducted under USAID funded TWEIP project wherein detailed discussions were held with the leading pump manufacturers of Pakistan (KSB, HMA, PECO, Flowpak, etc.) to determine a cut-off efficiency values for replacement; as new pumpsets have an average in-field efficiency value of around 70%, a cut-off value of 55% was agreed upon to ensure at least 25% improvement in energy efficiency for the end users (Capital Development Authority (CDA), Karachi Water and Sewerage Board (KWSB), and Farmers). This methodology was successfully implemented during the detailed energy audit of 135 pumpsets at CDA and 294 at KWSB.







Figure 5: Sample pictures from field audit of pumpsets

Client Name	Punjab Municipal Development Fund Company (PMDFC)	Contract No.	PK-PMDFC-31821	2-CS-CQS
Assignment	Assignment No-II: Energy Audit & Management		Version	02
Municipal Committee	Kamalia, Punjab		Page 28 of 88	

Details and location of water supply pumpsets for which pump performance was assessed and sites where complete billing details were available are presented in the following table:

Table 13: Matrix of Pumpset Assessment and Billing Data Availability

Sr. No.	Unique ID	Location	Electricity Bill Available	Assessment Carried Out
1	81206105	Nadar Anad (Ravi Town)	Yes	Yes
2	81206106	Mai Khanwali chungi	Yes	Yes
3	81206108	Zeeshan Colony	Yes	No
4	81206109	Zeeshan Colony OHR	Yes	Yes
5	81206112	Bahlol wala	Yes	Yes
6	81206113	Jhand Shah	Yes	Yes
7	81206114	Bhalla Chowk	Yes	Yes
8	81206116	Islam Pura Chungi No. 6	Yes	Yes
9	81206117	Muhallah Fazal Deewan (Allah Wali Masjid)	Yes	Yes
10	81206118	Mohallah Dulma Thattha	Yes	Yes
11	81206119	Fazal Deewan No. 2	Yes	Yes
12	81206120	Fazal Deewan No. 1	Yes	Yes
13	81206122	MC office No. 2 (Park)	Yes	Yes
14	81206121	MC office No. 1	Yes	No
15	81207771	Beron Kamalia	Yes	No

Client Name	PK-PMDFC-31821	2-CS-CQS		
Assignment	Assignment No-II: Energy Audit & Management		Version	02
Municipal Committee	Page 29 of 88			

Table 14: Pumpset Primary Performance Parameters

				Table	: 14. Fullipset r	Tilliary I ciroti	nance i aranne	ters	
Sr No.	Unique ID	Location	Rated Pump Flow	Measured Flow	Dynamic Head	Consumption	Pump Efficiency %	Measured Power Factor	Comments
			m³/hr	m³/hr	m	kW			
1	81206105	Nadar Anad (Ravi Town)	203.9	203.2	28.83	40.87	46%	0.89	Efficiency of the pumpset is unsatisfactory. Previously, it was recommended to replace the pumpset due to lower efficiency of 44%.
2	81206106	Mai Khanwali chungi	203.9	203.3	28.98	48.20	39%	0.88	Efficiency of the pumpset is unsatisfactory. Previously, it was recommended to replace the pumpset due to lower efficiency of 44%.
3	81206109	Zeeshan Colony OHR	101.9	149.6	38.30	34.50	53%	0.81	Efficiency of the pumpset is close to the cut-off value. Therefore, the performance of the pumpset is deemed to be satisfactory. Previously, the efficiency of the pumpset was 56%.
4	81206112	Bahlol wala	203.9	227.1	39.10	50.50	56%	0.80	Efficiency of the pumpset is satisfactory. Previously, the efficiency of the pumpset was 53%.
5	81206113	Jhand Shah	101.9	155.1	26.05	23.70	55%	0.98	Efficiency of the pumpset is satisfactory. Previously, the efficiency of the pumpset was 53%.
6	81206114	Bhalla Chowk	203.9	334.8	19.97	49.80	43%	0.82	Efficiency of the pumpset is unsatisfactory. Previously, the efficiency of the pumpset was 48%.
7	81206116	Islam Pura Chungi No. 6	203.9	287.1	31.13	49.40	58%	0.84	Efficiency of the pumpset is satisfactory. Previously, the efficiency of the pumpset was 57%.
8	81206117	Muhallah Fazal Deewan (Allah Wali Masjid)	203.9	342.0	25.79	50.60	56%	0.81	Efficiency of the pumpset is satisfactory. Previously, the efficiency of the pumpset was 53%.
9	81206118	Mohallah Dulma Thattha	203.9	327.2	18.45	50.13	39%	0.91	Efficiency of the pumpset is unsatisfactory. Previously, the efficiency of the pumpset was 43%.
10	81206119	Fazal Deewan No. 2	203.9	133.9	22.41	25.27	38%	1.00	Efficiency of the pumpset is unsatisfactory. Previously, the efficiency of the pumpset was 48%.
11	81206120	Fazal Deewan No. 1	203.9	292.8	32.04	50.27	60%	0.85	Efficiency of the pumpset is satisfactory.
12	81206122	MC office No. 2 (Park)	101.9	116.6	25.93	27.30	35%	0.83	Efficiency of the pumpset is unsatisfactory. Previously, the efficiency of the pumpset was 27%.

In addition to the efficiency calculations for the pumpsets, the audit team also considered other parameters that can directly or indirectly affect the performance of the pumping system, such as a low power factor which negatively impacts the health of motors.

Client Name	Punjab Municipal Development Fund Company (PMDFC) Contract No.			
Assignment	Assignment No-II: Energy Audit & Management		Version	02
Municipal Committee	Page 30 of 88			

Table 15: Pumpset Secondary Performance Parameters

Unique ID	Motor Vibration	Temperature of Motor	Motor Rated kW	Motor Rated	Transformer kVA	Elec. Connection	Line Leakage	Rated Head of Pump	Motor Rated	Full Load PF	PF (Measured)	Load factor %	Observations
	Hz			Efficiency					Voltage V				
81206105	83.04	31	60	-	100	Safe	ok	210	380	0.85	0.89	69%	
81206106	60.13	32	60	-	100	Safe	ok	210	380	0.85	0.88	81%	
81206109	N/A	50	37	-	50	Safe	ok	230	-	-	0.81	93%	
81206112	159.15	38	60	-	100	-	ok	210	380	0.85	0.80	85%	
81206113	N/A	36	37	-	50	Safe	Not ok	-	380	0.85	0.98	64%	
81206114	N/A	39	60	-	100	Safe	ok	210	380	0.85	0.82	83%	
81206116	N/A	42	60	-	100	Safe	Not ok	210	380	0.85	0.84	83%	
81206117	N/A	42	60	-	100	Safe	ok	210	380	0.85	0.81	85%	
81206118	116.14	32	60	-	100	Safe	ok	210	380	0.85	0.91	84%	
81206119	102.10	36	37	-	100	Safe	ok	-	380	0.85	0.99	68%	
81206120	113.85	38	60	-	100	Safe	ok	210	380	0.85	0.85	84%	
81206122	198.29	40	37	-	50	Safe	ok	230	380	0.85	0.83	73%	

For the pumpsets on which the sluice valve was operational, the system resistance was varied by throttling the flows (by closing the sluice valve) up to the duty point of the pump and the corresponding operating parameters were used to determine the pump efficiency at various points. The results are provided in the table below.

Client Name	Punjab Municipal Development Fund Company (PMDFC)	Contract No.	PK-PMDFC-3	18212-CS-CQS
Assignment	Assignment No-II: Energy Audit & Management		Version	02
Municipal Committee	Kamalia, Punjab		Page 31 of 8	8

		Table 16: Comparison of Pumpset Ef	ficiency at Existing Conditions and Duty Point		
Sr.				Motor Capacity	
No.	Unique ID	Location	Rated Flow (m3/hr)	(kW)	
1	81206105	Nadar Anad (Ravi Town)	204	59.656	
				Power	
Sr.				Consumption in	
No.	Flow Meter Readings (m3/h)	Total Head (m)	Status	KW	Efficiency
			Flow at Existing Operating		
1	203.169	28.8	Conditions is nearest to duty point	40.87	46%
Sr.				Motor Capacity	
No.	Unique ID	Location	Rated Flow (m3/hr)	(kW)	
2	81206106	Mai Khanwali chungi	204	59.656	

Sr.				Motor Capacity	
No.	Unique ID	Location	Rated Flow (m3/hr)	(kW)	
2	81206106	Mai Khanwali chungi	204	59.656	
				Power	
Sr.				Consumption in	
No.	Flow Meter Readings (m3/h)	Total Head (m)	Status	KW	Efficiency
			Flow at Existing Operating		
1	203.257	29.0	Conditions is nearest to duty point	48.20	39%

Sr.				Motor Capacity	
No.	Unique ID	Location	Rated Flow (m3/hr)	(kW)	
3	81206113	Jhand Shah	102	37.285	
				Power	
Sr.				Consumption in	
No.	Flow Meter Readings (m3/h)	Total Head (m)	Status	KW	Efficiency
1	155.05	26.0	Flow at Existing Operating Conditions 23.70 559		55%
2	139.37	29.6	Flow nearest to duty point 22.80 58%		

Client Name	Punjab Municipal Development Fund Company (PMDFC)	Contract No.	PK-PMDFC-318	3212-CS-CQS
Assignment	Assignment No-II: Energy Audit & Management		Version	02
Municipal Committee	Kamalia, Punjab		Page 32 of 88	

Sr.				Motor Capacity	
No.	Unique ID	Location	Rated Flow (m3/hr)	(kW)	
4	81206116	Islam Pura Chungi No. 6	204	59.656	
				Power	
Sr.				Consumption in	
No.	Flow Meter Readings (m3/h)	Total Head (m)	Status	KW	Efficiency
1	287.1	31.1	Flow at Existing Operating Conditions 49.40		58%
2	241.29	34.6	Flow nearest to duty point 43.80		61%

Sr. No.	Unique ID	Location	Rated Flow (m3/hr)	Motor Capacity (kW)	
5	81206117	Muhallah Fazal Deewan (Allah Wali Masjid)	204	59.656	
Sr. No.	Flow Meter Readings (m3/h)	Total Head (m)	Status	Power Consumption in KW	Efficiency
1 2	342 304.33	25.8 30.0	Flow at Existing Operating Conditions Flow nearest to duty point	50.60 49.80	56% 59%
1					

Sr.				Motor Capacity	
No.	Unique ID	Location	Rated Flow (m3/hr)	(kW)	
6	81206118	Mohallah Dulma Thattha	204	59.656	
				Power	
Sr.				Consumption in	
No.	Flow Meter Readings (m3/h)	Total Head (m)	Status	KW	Efficiency
1	327.244	18.5	Flow at Existing Operating Conditions	50.13	39%
2	205.649	32.5	Flow nearest to duty point 49.43		43%

Client Name	Punjab Municipal Development Fund Company (PMDFC)	Contract No.	PK-PMDFC-3182	12-CS-CQS
Assignment	Assignment No-II: Energy Audit & Management		Version	02
Municipal Committee	Kamalia, Punjab		Page 33 of 88	

Sr.				Motor Capacity	
No.	Unique ID	Location	Rated Flow (m3/hr)	(kW)	
7	81206120	Fazal Deewan No. 1	204	59.656	
				Power	
Sr.				Consumption in	
No.	Flow Meter Readings (m3/h)	Total Head (m)	Status	KW	Efficiency
1	292.844	32.0	Flow at Existing Operating Conditions	50.27	60%
2	205.827	46.1	Flow nearest to duty point	47.60	64%

Sr. No. 8	Unique ID Location 81206122 MC office No. 2 (Park)		Motor Capacity Rated Flow (m3/hr) (kW) 102 37.285			
Sr. No.	Flow Meter Readings (m3/h)	Total Head (m)	Status	Power Consumption in KW	Efficiency	
1 2	116.595 102.183	25.9 33.0	Flow at Existing Operating Conditions Flow nearest to duty point	27.30 28.03	35% 39%	

Client Name	Punjab Municipal Development Fund Company (PMDFC)	Contract No.	PK-PMDFC-31821	2-CS-CQS
Assignment	Assignment No-II: Energy Audit & Management		Version	02
Municipal Committee	Kamalia, Punjab		Page 34 of 88	

2.4.3 Wastewater Disposal System

The MC has three (3) disposal station having fifteen (15) pumps for suction of wastewater from collecting tanks to main sewage drain. All these pumps are manual and run as per requirement.

The performance analysis carried out for these pumps is discussed in the table below. Pumps with an efficiency of 40% or higher are deemed satisfactory in terms of performance while those below this value are recommended for replacement.

Table 17: Dis	posal Performance	Parameters
---------------	-------------------	-------------------

				2 17. Dispo	Ju C1101			·
Sr No	Unique ID	Location	Rated Pump Flow	Measured Flow	Dynamic Head	Power Consump tion	Pump Efficiency %	PITCO Comments
1	81206104-A	Nawaz Sharif Park	509.7	288.4	6.71	15.50	40%	Efficiency of the pumpset is satisfactory. Previously, the efficiency of the pumpset was 56%.
2	81206104-B	Nawaz Sharif Park	509.7	504.5	6.71	20.90	52%	Efficiency of the pumpset is satisfactory. Previously, pumpset was non-functional.
3	81206104-D	Nawaz Sharif Park	509.7	353.8	6.71	15.10	50%	Efficiency of the pumpset is satisfactory. Previously, pumpset was non-functional.
4	81206115-B	Islam Pura Chungi No. 6	509.7	695.4	8.53	33.90	56%	Efficiency of the pumpset is satisfactory. Previously, the efficiency of the pumpset was 51%.
5	81206115-C	Islam Pura Chungi No. 6	509.7	694.9	8.53	33.20	57%	Efficiency of the pumpset is satisfactory. Previously, the efficiency of the pumpset was 40%.
6	81206115-E	Islam Pura Chungi No. 6	509.7	532.7	8.53	26.00	56%	Efficiency of the pumpset is satisfactory. Previously, pumpset was non-functional.







Figure 6: Wastewater Disposal

2.4.4 Dewatering Sets

There are five (5) dewatering sets in the MC. All of these dewatering sets are functional. It is recommended to maintain O&M logbooks of dewatering sets for recording date, time, operational hours, fuel consumption, location of operation and other maintenance details on a regular basis.

Client Name	Punjab Municipal Development Fund Company (PMDFC)	PK-PMDFC-318212-CS-CQS		
Assignment	Assignment No-II: Energy Audit & Management		Version	02
Municipal Committee	Kamalia, Punjab		Page 35 of 88	







Figure 7: Dewatering Sets

Dewatering sets in the MC are primarily being employed to address chocked manholes and other issues relates to sewerage. It is envisaged that once all the improved proposed under the PCP sewerage component are implemented, the need for use of dewatering sets will be minimized, thereby greatly reducing the fuel consumption by these assets.

2.5 Proposed Resource Efficiency Measures- Water Pumps and Disposals

Based on the analysis, energy efficiency measures have been identified, including operational improvement and investment-oriented measures, and are discussed in detail in the table below.

Table 18: Water Pumps and Wastewater Disposal System: Recommendations for improvement

Sr No.	Unique ID	Location	Comments	Recommendation							
Pumps											
1	81206105	Nadar Anad (Ravi Town)	Efficiency of the pumpset is below 55%	It is recommended to replace the pumpset.							
2	81206106	Mai Khanwali chungi	Efficiency of the pumpset is below 55%	It is recommended to replace the pumpset.							
3	81206114	Bhalla Chowk	Efficiency of the pumpset is below 55%	It is recommended to replace the pumpset.							
4	81206118	Mohallah Dulma Thattha	Efficiency of the pumpset is below 55%	It is recommended to replace the pumpset.							
5	81206119	Fazal Deewan No. 2	Efficiency of the pumpset is below 55%	It is recommended to replace the pumpset.							
6	81206122	MC office No. 2 (Park)	Efficiency of the pumpset is below 55%	It is recommended to replace the pumpset.							
7	81206104-A	Nawaz Sharif Park	The power factor at the site is below 0.8.	A 5 kVAr capacitor should be installed on each phase.							
8	81206104-B	Nawaz Sharif Park	The power factor at the site is below 0.8.	A 5 kVAr capacitor should be installed on each phase.							
9	81206104-D	Nawaz Sharif Park	The power factor at the site is below 0.8.	A 2.5 kVAr capacitor should be installed on each phase.							
10	81206115-B	Islam Pura Chungi No. 6	The power factor at the site is below 0.8.	A 5 kVAr capacitor should be installed on each phase.							
11	81206115-C	Islam Pura Chungi No. 6	The power factor at the site is below 0.8.	A 5 kVAr capacitor should be installed on each phase.							
12	81206115-E	Islam Pura Chungi No. 6	The power factor at the site is below 0.8.	A 2.5 kVAr capacitor should be installed on each phase.							
Genera	l Observations										
13	General	Smart Metering	No flow meters were installed at any of the tubewells.	Smart flow meters connected to a centralized DCS system needs to be installed to calculate the total water drawn by each pump and to monitor flow and water loss due to leakages. This can also help with water billing if the Government of Punjab intends to do so in future							
14	General	Operating Time	Pumps should not be run during Peak electricity consumption hours.	Operational hours of pump should be scheduled keeping in mind the varying peak hours across the year to avoid peak charges. Peak hours for FESCO during the entire year are given in Annexure 1.							
15	General	Dewatering Sets	Dewatering sets were in satisfactory condition, but no O&M logs were available with the MC	It is recommended to maintain O&M logbooks of dewatering sets for recording date, time, operational hours, fuel consumption, location of							

Client Name	Punjab Municipal Development Fund Company (PMDFC) Contract No.		PK-PMDFC-318212-CS-CQS	
Assignment	Assignment No-II: Energy Audit & Management		Version	02
Municipal Committee	Kamalia, Punjab		Page 36 of 88	

Sr No.	Unique ID	Location	Comments	Recommendation
				operation and other maintenance details on a
				regular basis.
16	Conoral	Water Supply Network	Proper O&M of Air Release Valves	Air release valves installed on the network should
16	General	ral Water Supply Network P	Proper Oxivi of All Release valves	be properly maintained.

Client Name	Punjab Municipal Development Fund Company (PMDFC)	PK-PMDFC-318212-CS-CQS		
Assignment	Assignment No-II: Energy Audit & Management	Version	02	
Municipal Committee	Page 37 of 88			

3 Streetlights

Street lighting is a significant expense for municipalities due to high electricity and maintenance expenditures. An inventory of streetlights has been developed as well as GIS maps & energy consumption data to assess the KPIs.

3.1 Inventory

Surveyors conducted onsite surveys at Kamalia MC and gathered detailed information about streetlights including their numbers, pole/fixture types and operation details. Details of the surveyed lights are provided in the following tables.

Table 19: Inventory Detail of Streetlights

	Streetlights	MC Operated	Privately Operated
Operational Street Lights	128	128	-
Non-Operational Street Lights	1,852	1,852	-
Total	1,980	1,980	0

The MC has no record or database for streetlights that includes dates of installation for pole/fixture and lighting equipment, capital expenditure and O&M costs.

Out of total 1,980 streetlights operated by MC, 554 fixtures are installed on PC, 1313 fixtures are installed on steel structure, and 113 fixtures are installed on wires. The streetlight's structural classification is tabulated below.

Table 20: Details of Streetlight Poles

Operated by	Precast Concrete	Steel Structure	Wire	Grand Total
MC	554	1,313	113	1,980
Private	-	-	-	0

Streetlights of Kamalia MC are installed in main areas of the city. None of the streetlights are privately operated but all these streetlights are operated and maintained by the MC. Further details of streetlights along with their meter reference numbers in different areas of Kamalia are shown in table below.

Table 21: Metering of Streetlights

Sr/ No	Area	Total Number of Lights	Reference Number	Distance (km)
Street Line Saddar Office Muhallah Peer Shah 1 Street Line Lari Adda Street Line Pakistan Chowk Street Line Ara Stop No. 3		1168	24-13371-5501600	35.353
2	Street Line Kothi Bahadur Chand Street Line Eid Gah Road Chowk	502	24-13371-5501601	16.336
3	Zeeshan Colony	185	27-13371-2522280	4.954
4	Disposal Works Near Nawaz Sharif Park	15	24-13371-5500405	0.604
5	Nawaz Sharif Park	57	04-13371-0424601	2.153
6	Lady Park	19	27-13371-2523231	1.773
7	Fazil Deewan Park	34	24-13371-5501503	0.839

Out of the 1,980 surveyed lights in the MC, 128 lights were found to be operational. Details are given in the following table:

Client Name	Punjab Municipal Development Fund Company (PMDFC)	Contract No.	PK-PMDFC-31821	.2-CS-CQS
Assignment	Assignment No-II: Energy Audit & Management		Version	02
Municipal Committee	Page 38 of 88			

Table 22: Details of Operational Streetlights

Equipment Type	Wattage of Lighting Fixture	Qua	ntity	Daily Operational Hours ⁵	Electricity C	
	Tixture	MC	Private	110013	МС	Private
LED	12	5		12.0	263	0
LED	18	4		12.0	315	0
LED	25	2		12.0	219	0
LED	120	113		12.0	59,393	0
ILB	100	4		12.0	1,752	0
Total					61,942	0








Figure 8: Pictures of Streetlights

3.2 GIS Map

GIS and yellow points denote functional streetlights.

⁵ Based on Interview with Client.

Dasca on mice view	With Cheffe				
Client Name	Punjab Municipal Development Fund Company (PMDFC)	Contract No.	PK-PMDFC-31821	.2-CS-CQS	
Assignment	Assignment No-II: Energy Audit & Management		Version	02	
Municipal Committee	Kamalia, Punjab		Page 39 of 88		

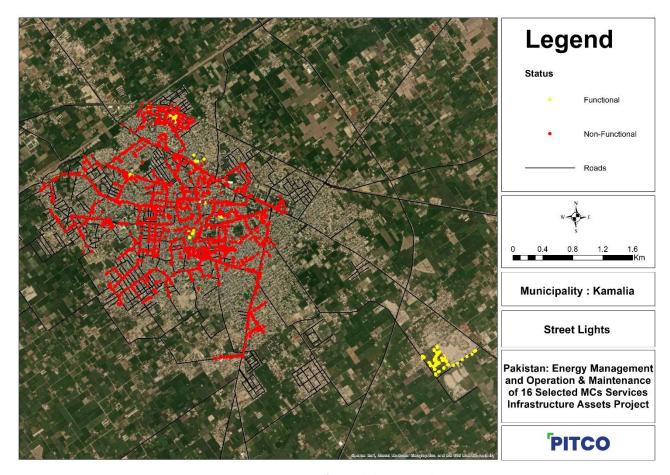


Figure 9: GIS Mapping of street lights in Kamalia MC

3.3 Baseline Energy Consumption Trend

Details of energy consumption by the streetlights in the MC are given below.

Table 23: Baseline Energy Consumption Trend

Particulars	Unit	Value
Electrical energy consumed	kWh/y	10,926 ⁶
Total number of operational lights	No.	128

⁶ Based on electricity bills

basea on electricity	51115				
Client Name	Punjab Municipal Development Fund Company (PMDFC)	Contract No.	PK-PMDFC-31	8212-CS-CQS	1
Assignment	Assignment No-II: Energy Audit & Management		Version	02	i
Municipal Committee	Kamalia, Punjab		Page 40 of 88		

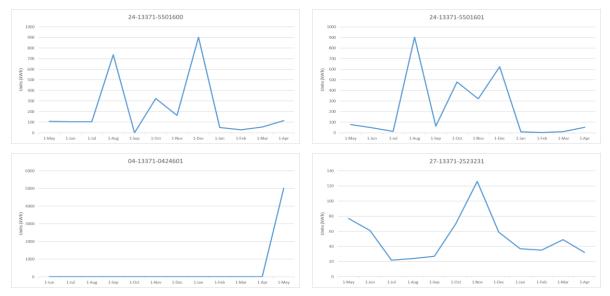


Figure 10: Energy Consumption trend of Streetlights

Client Name	Punjab Municipal Development Fund Company (PMDFC)	PK-PMDFC-318212-CS-CQS		
Assignment	Assignment No-II: Energy Audit & Management	Version	02	
Municipal Committee Kamalia, Punjab			Page 41 of 88	

A comparison of current electricity consumption by the MC's streetlights compared to results of the survey activity carried out in 2019, is presented in the following table:

			ntional sets	Energy Consumption		Actual Energy KPI Savings (kWh/yr)		PI	
Sr. #	Parameter	Year 2018 - 2019	Year 2022 - 2023	Year 2018 - 2019 (kWh/yr)	Year 2022 - 2023 (kWh/yr)	kWh/yr	Year 2018 - 2019	Year 2022 - 2023	Comments
1	Streetlights	148	128	318,671	10,926	307,745	7,509 kWh/km	176 kWh/km	Based on the previous assessment, there were only 148 MC owned operational lights with an average consumption of 2,153kWh/light/annum, whereas, currently there are 128 operational lights with average energy consumption of 85kWh/light/annum. The energy consumption per light fixture of MC has reduced drastically.

Client Name	Punjab Municipal Development Fund Company (PMDFC)	Contract No.	PK-PMDFC-3182	12-CS-CQS
Assignment	Assignment No-II: Energy Audit & Management		Version	02
Municipal Committee	Kamalia, Punjab		Page 42 of 88	

3.4 Maintenance & Replacement of Streetlights

No record was available with the MC for the purchase, maintenance, and repairing (if any) of streetlight(s) that are installed in Kamalia.

3.5 Observations

- Streetlights in Kamalia MC are operated by MC.
- Most of the operational streetlights are LEDs.
- Approximately 91% of the LED streetlights have a rating of more than 120 Watts.
- Kamalia MC is not maintaining any record or database of streetlights.

3.6 Action plan for Energy Efficiency Measures – Streetlights

Based on the field observations and data analysis, the following energy efficiency measures have been identified:

Table 24: Streetlights - recommendations for improvement

	Sr. No.	Area	Observations	Recommendations/ Remarks
1	31. NO.	Inventory		
1		linventory	All of the streetlights in	•
			Kamalia are MC operated	should be repaired to make them
			 Most of the operational 	
			streetlights are LEDs	As per illuminating engineering
				society (IES) and Committee for
				European Standardization (CEN)
				public areas with dark
				surroundings should have
				illumination (lux or lumen/m²)
				between 20-50.
				It is recommended to have lumen
				method or Zonal cavity method
				for design of streetlights which
				means an equal illumination at all
				areas. This is simple and
				frequently used method to
				design street lighting.
				It is recommended to install LED
				lights which have effective lux of
				20-50 at ground level. With
				lighting control system for
				maximum utilization and low
				energy costs. Reason to recommend LED lights is they
				have better average rated life &
				better lamp lumen depreciation.
2		Maintenance & Replacement	Kamalia MC has no records and	A database shall be developed to
		Log	database of streetlights despite	record all operation and
			the fact they are operated and	maintenance related activities of
			managed by them	the streetlights.
				Every streetlight pole should
				have a unique identification
Client	Nama	Punjab Municipal Development Fu	nd Company (PMDEC)	Contract No. PK-PMDFC-318212-CS-CQS
Assign		Assignment No-II: Energy Audit & N		Version 02
}	ipal Committee	Kamalia, Punjab		Page 43 of 88

Sr. No.	Area	Observations	Recommendations/ Remarks
			number. This number should be
			printed/painted on the
			streetlight pole.
			Photo-electric switches are
			recommended to be installed at
			each streetlight pole.
			It is recommended to conduct
			group maintenance practice to
			save money.

Client Name	Punjab Municipal Development Fund Company (PMDFC)	Contract No.	PK-PMDFC-31	8212-CS-CC
Assignment	Assignment No-II: Energy Audit & Management		Version	02
Municipal Committee	Kamalia, Punjab		Page 44 of 88	

4 Vehicles

4.1 Inventory

The detailed inventory for vehicles in Kamalia MC is tabulated below.

Table 25: Vehicle Inventory Detail

Sr. No.	Unique Registration Number	Vehicle Type	Make	Model	Table 25: Vehic Year of Manufacturing	Type of Drive	Current allocation of vehicles	Engine No	Chassis No	Engine Capacity (hp)
1	Unregistered Vehicle 1	Jeep Mini Tipper	Suzuki	Ravi	2022	2WD	Transport of Solid Waste	386648	PK491318	796
2	Unregistered Vehicle 2	Jeep Mini Tipper	Suzuki	Ravi	2022	2WD	Transport of Solid Waste	386192	Pk490850	796
3	Unregistered Vehicle 3	Jeep Mini Tipper	Suzuki	Ravi	2022	2WD	Transport of Solid Waste	386401	PK491075	796
4	Unregistered Vehicle 4	Jeep Mini Tipper	Suzuki	Ravi	2022	2WD	Transport of Solid Waste	386646	491322	796
5	Unregistered Vehicle 5	Jeep Mini Tipper	Suzuki	Ravi	2022	2WD	Transport of Solid Waste	386313	PK490969	796
6	Unregistered Vehicle 6	Truck Compactor	Isuzu	NPR-130	2022	4WD	Transport of Solid Waste	4HG1-ONF-708	JAANPR71KN-7100993	4570
7	Unregistered Vehicle 7	Truck Compactor	Isuzu	NPR-130	2022	4WD	Transport of Solid Waste	4HG1-ONF-723	JAANPR71KN-7100995	4570
8	Unregistered Vehicle 8	Truck Dumper	Isuzu	FVR-210	2022	4WD	No Task Assigned	4HK1-OMJ-922	JALFVR90MN700059	5193
9	Unregistered Vehicle 9	Truck	Isuzu	NPR-130	2022	4WD	No Task Assigned	ONF-699	JAANPR71KN-7100992	4570
10	Unregistered Vehicle 10	Truck Sucker & Jetting Machine	Isuzu	NPR-130	2022	4WD	No Task Assigned	ONF-717	JAANPR71KN-7100994	4570
11	Unregistered Vehicle 11	Truck	Hino	N/A	2022	4WD	Firefighting	03711-2	FB113K-16473	4009
12	TSG 1399	Truck	Hino	Hino-300	2007	4WD	Sucker Machine	4DJM11100	JHFYF20M506000999	4009
13	Unregistered Vehicle 12	Truck	Hino	Hino-300	2011	4WD	Jetting Machine	WO4DJM12817	JHFYF20MX06002571	4009
14	Unregistered Vehicle 13	Tractor Trolley	Fiat	640	2002	2WD	Transport of Solid Waste	36T13011900	26162	75HP
15	Unregistered Vehicle 14	Tractor Trolley	Fiat	640	2002	4WD	Transport of Solid Waste	4812927	26/430/G	75HP
16	Unregistered Vehicle 15	Tractor Trolley	Millat	MF-240	2002	2WD	Transport of Solid Waste	37111640/1	73657	50HP
17	Unregistered Vehicle 16	Tractor Trolley	Millat	MF-240	2020	2WD	Transport of Solid Waste	N/A	44141/08/20	50HP
18	Unregistered Vehicle 17	Tractor	Millat	MF-375	2002	4WD	Front Loader	130111	K71640/11/13	75HP
19	Unregistered Vehicle 18	Tractor	Millat	MF-260	2002	2WD	Front blade	CN99002V516219	J6048321-11	60HP
20	Unregistered Vehicle 19	Tractor	Millat	MF-240	2016	2WD	Grass Cutter	N/A	43039/01/16	50HP
21	Unregistered Vehicle 20	Pickup	Suzuki	Bolan	2022	2WD	Mobile Workshop	PKT1025246	PK01141768	796
22	TSB-9988	Car	Suzuki	Cultus	2001	2WD	Transport of Staff	812072	SF310PK955369	1000
23	Unregistered Vehicle 21	Rickshaw	United	US200	2021	2WD	No Task Assigned	N/A	US-200-07995	200
24	Unregistered Vehicle 22	Rickshaw	United	US200	2021	2WD	No Task Assigned	N/A	US-200-08161	200
25	Unregistered Vehicle 23	Rickshaw	United	US200	2021	2WD	No Task Assigned	N/A	US-200-08163	200
26	Unregistered Vehicle 24	Rickshaw	United	US200	2021	2WD	No Task Assigned	N/A	US-200-08102	200
27	Unregistered Vehicle 25	Rickshaw	United	US200	2021	2WD	No Task Assigned	N/A	US-200-08101	200

Client Name	Punjab Municipal Development Fund Company (PMDFC)	Contract No.	o. PK-PMDFC-318212-CS-CC	
Assignment	Assignment No-II: Energy Audit & Management		Version	02
Municipal Committee	Kamalia, Punjab		Page 45 of 88	

4.2 Baseline Fuel Consumption Trend

The fuel consumed by vehicles, based on actual field measurements, is as follows:

Table 26: On-field fuel Consumption analysis of MC vehicles

Sr. No.	Unique Registration Number		Fuel C	onsumption (Idl	e)		Fue	l Consumption (V	Vorking)	
		Start Time	End Time	Fuel Usage	Consumption	Start Time	End Time	Distance (km)	Fuel Usage	Consumption
				(Liters)						
1	Unregistered Vehicle 1	4:20 PM	5:20 PM	0.54	0.54 Liters/hr	2:30 PM	4:20 PM	26	5.47	0.21 Liters/km
2	Unregistered Vehicle 6	4:32 PM	5:32 PM	2.51	2.51 Liters/hr	2:36 PM	4:32 PM	44	10	0.23 Liters/km
3	Unregistered Vehicle 12	1:05 PM	2:05 PM	1.84	1.84 Liters/hr	11:50 AM	1:05 PM		12.25	9.8 Liters/hr
4	Unregistered Vehicle 14	12:55 PM	1:55 PM	1.57	1.57 Liters/hr	11:05 AM	12:55 PM		4.2	2.29 Liters/hr
5	Unregistered Vehicle 15	11:35 AM	12:35 PM	0.71	0.71 Liters/hr	10:00 AM	11:35 AM		3.68	2.32 Liters/hr
6	Unregistered Vehicle 17	12:10 PM	1:10 PM	0.99	0.99 Liters/hr	11:10 AM	12:10 PM		3.69	3.69 Liters/hr
7	Unregistered Vehicle 18	12:35 PM	1:35 PM	1.04	1.04 Liters/hr	11:30 AM	12:35 PM		3.69	3.41 Liters/hr

Table 27: Vehicle Fuel Consumption- logbook data

Sr. No.	Unique Registration Number	Fuel Usage on logbook (km/ltr)
1	TSG 1399	5.00
2	Unregistered Vehicle 12	6.0
3	Unregistered Vehicle 13	5.5
4	Unregistered Vehicle 14	5.5
5	Unregistered Vehicle 15	4.5
6	Unregistered Vehicle 16	4.5
7	Unregistered Vehicle 17	6.5
8	Unregistered Vehicle 18	5.0

The logbooks of remaining vehicles are not available in MC.

Client Name	Punjab Municipal Development Fund Company (PMDFC)	Contract No.	PK-PMDFC-31821	.2-CS-CQS
Assignment	Assignment No-II: Energy Audit & Management		Version	02
Municipal Committee Kamalia, Punjab			Page 46 of 88	

The MC made 7 of its vehicles available to the Consultant for carrying out on-field testing. The average fuel consumption of the vehicles in idle condition was found to be 1.31 liters/hour whereas the average operational fuel consumption of vehicles turned out to be 4.302 liters/hour and 0.22 liter/km (for two vehicles in which the odometer was working).

Furthermore, the Consultant has reservations regarding the logbooks for MC Vehicles; prima facie it appears that the fuel consumption for each vehicle is recorded against a fixed value as reported on the vehicle inspection certificate rather than the actual values. The data collection formats provided to PMDFC during the first phase of the in 2019 are not being used by the MCs for recording fuel consumption.

Table 28: Fuel Cost

Description	Unit	Value
Annual Consumption of Fuel (Diesel)	Liter/y	32,508
Annual Cost of Fuel (Diesel)	PKR/y	9,524,844
Annual Consumption of Fuel (Petrol)	Liter/y	0
Annual Cost of Fuel (Petrol)	PKR/y	0

4.3 Maintenance Log of Vehicles

No record was available for the maintenance and repairing (if any) of the vehicles that are in use of the MC. Purchase record of newly bought vehicle is available with MC. Pictures of some of the vehicles owned by Kamalia MC are given below.







Figure 11: MC Vehicles

4.4 Observations and Recommendations

All non-registered vehicles must be registered immediately to avoid any misuse.

MC Kamalia has bought enough new vehicles to meet their daily demand. Based on the logbook data, the consultant cannot make any recommendation for replacement of old vehicles. A 6-month exercise should be undertaken in which the distance travelled by each vehicle, its fuel consumption, weight of waste carried (in case of waste carrying vehicles), and O&M cost should be properly logged to calculate the efficiency of the vehicles. Once this activity is completed, the inefficient vehicles should be sold in the open market through a transparent auction.

As per information available with the Consultant, PMDFC is in the process of installing tracking devices on all new devices procured under PCP. It is recommended that similar devices are installed on the MC's existing fleet as well.

Client Name	Punjab Municipal Development Fund Company (PMDFC)	Contract No.	PK-PMDFC-31821	2-CS-CQS
Assignment	Assignment No-II: Energy Audit & Management		Version	02
Municipal Committee	Kamalia, Punjab		Page 47 of 88	

5 Municipal Buildings

There are 6 MC owned buildings in the MC. Detailed assessment of these is given in the following section

5.1 GIS Map

GIS Map indicating location of buildings is shown in the figure below.

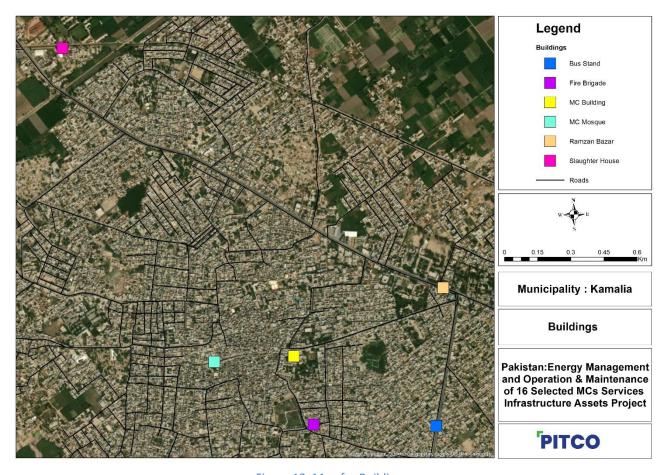


Figure 12: Map for Buildings

Client Name	Punjab Municipal Development Fund Company (PMDFC)	Contract No.	PK-PMDFC-318212-CS-CQS	
Assignment	Assignment No-II: Energy Audit & Management		Version	02
Municipal Committee	Kamalia, Punjab		Page 48 of 88	

5.2 Building Details

Details of the MC buildings are given below.

Table 29: Buildings' Details

Sr. No.	Address	GPS	Unique ID	Ownership	Age of Building	Condition of Building	Total Area	Insulation of Building	Number of
NO.							(m2)	Building	Floors
1	Bus Stand	N:30.722333	81206123-2	MC	N/A	Satisfactory	2,001	No Proper Insulation	1
1	Bus Stariu	E:72.655254	01200123-2	IVIC	IN/A	Satisfactory	2,001	No Proper insulation	1
2	Slaughter House	N:30.738176	81206111	MC MC	38	Satisfactory	502	No Proper Insulation	1
	Slaughter House	E:72.638216	81200111		36		302		1
2	Fire Brigade	N:30.7225533	51406245	406245 MC	N/A	Satisfactory	152	No Proper Insulation	1
3	File Bligade	E:72.649473	31400243	IVIC	IN/A				1
4	Ramzan Bazar	N:30.727942	81206123-1	N46	MC N/A	Catiafaataa	251	No Proper Insulation	1
-	Ramzan Bazar	E:72.655787	81200123-1	IVIC	IN/A	Satisfactory	251		1
_	MC Massus	N:30.725221	F1406244	МС	22	Caticfactory	506	No Dropor Inculation	1
'	MC Mosque	E:72.6448864 51406244	31400244	IVIC	22	Satisfactory	506 No Proper Insulation		1
6	NAC D. Thire	N:30.725354	81206123	MC	32	Satisfactory	13,100	No Proper Insulation	1
0	MC Building	E:72.648636	01200123	IVIC	52	Satistactory	15,100	ino Froper Insulation	1

Details of the various heating, cooling, and lighting equipment used in the MC building is given in the following tables.

Client Name	Punjab Municipal Development Fund Company (PMDFC)	Contract No.	PK-PMDFC-3182	12-CS-CQS	
Assignment	Assignment No-II: Energy Audit & Management		Version	02	
Municipal Committee Kamalia, Punjab				Page 49 of 88	

Table 30: Number of Heating Units in MC Buildings

Sr. No.	Name of Room	Type of Heating Equipment	Equipment Count	Capacity in Watts	Daily operating hours ⁷	No. of months used per year	Operating days per year	Annual Energy consumption (kWh/year)
			N	AC Building				
1	Administration office	Geyser	1	2000	4	4	104	832
	Total							832

⁷ The "daily operating hours" and "no. of months used per year" are based on interview with the MC staff (IWC)

•	iis and no. or moner	is used per year are based on interview with the me stan (it	,		
	Client Name	Punjab Municipal Development Fund Company (PMDFC)	Contract No.	PK-PMDFC-31821	2-CS-CQS
	Assignment	Assignment No-II: Energy Audit & Management		Version	02
	Municipal Committee	Kamalia, Punjab		Page 50 of 88	

Table 31: Number of Cooling Units in Office Buildings of the MC

		Table 31: Number of C						
Sr. No	Name of Room	Type of Cooling Equipment	Equipment Count	Capacity in Watts	Daily operating hours ⁸	No. of months used per year	Operating days per year	Annual Electricity consumption (kWh/year)
			Bus Stand					
1	Room 1	Ceiling Fan	2	80	2	8	208	67
2	Room 2	Ceiling Fan	1	80	2	8	208	33
3	Washroom	Ceiling Fan	1	80	2	8	208	33
1	Office	Ceiling Fan	1	80	14	8	208	233
			Ramzan Bazar					
1	Counter 1	Ceiling Fan	1	80	10	8	208	166
2	Counter 3	Ceiling Fan	1	80	10	8	208	166
3	Counter 6	Ceiling Fan	1	80	10	8	208	166
4	Counter 7	Ceiling Fan	1	80	10	8	208	166
5	Counter 10	Pedestal Fan	1	125	10	8	208	260
			MC Mosque					
1	Main Hall	Ceiling Fan	9	80	4	8	208	599
2	Main Hall	Air Cooler	2	125	3	6	156	117
3	Main Hall	Bracket Fan	1	50	4	8	208	42
4	Outside	Ceiling Fan	5	80	5	8	208	416
1	Administrative office	Ceiling Fan	4	80	4	8	208	266
2	Administrative office	Inverter	1	1452	3	5	130	566
3	Administrative office	Window AC	1	5000	3	5	130	1,950
4	Administrative Retiring Room	Bracket Fan	2	50	3	8	208	62
5	Administrative Retiring Room	Window AC	1	5,000	2	5	130	1,300
6	Administrative Retiring Room	Exhaust Fan	1	30	3	8	208	19
7	Operator Room	Ceiling Fan	1	80	7	8	208	116
8	MOR Office	Ceiling Fan	1	80	6	8	208	100
9	MOR Office	Exhaust Fan	2	30	6	8	208	75
10	Co-office	Ceiling Fan	2	80	6	8	208	200
11	Co-office	Air Cooler	2	125	2	7	182	91
12	Co-office	Exhaust Fan	3	30	6	8	208	112
13	CO P.A	Ceiling Fan	1	80	6	8	208	100
14	CO P.A	Exhaust Fan	1	30	3	8	208	19
15	Gallery 1	Ceiling Fan	2	80	8	8	208	266
16	Sanitation Branch	Ceiling Fan	1	80	7	8	208	116
17	Divorce Branch	Ceiling Fan	1	80	7	8	208	116
18	Divorce Branch	Air Cooler	1	125	6	7	182	137
19	Water Work Branch	Ceiling Fan	1	80	7	8	208	116
20	Water Work Branch	Air Cooler	1	125	6	7	182	137
21	Patwari Office	Ceiling Fan	1	80	7	8	208	116

⁸ The "daily operating hours" and "no. of months used per year" are based on interview with the MC staff (IWC)

	· · · · · · · · · · · · · · · · · · ·	-,		
Client Name Punjab Municipal Development Fund Company (PMDFC) Contract No.		PK-PMDFC-318212-CS-CQS		
Assignment	Assignment No-II: Energy Audit & Management		Version	02
Municipal Committee	Kamalia, Punjab		Page 51 of 88	

Sr. No	Name of Room	Type of Cooling Equipment	Equipment Count	Capacity in Watts	Daily operating hours ⁸	No. of months used per year	Operating days per year	Annual Electricity consumption (kWh/year)
22	IPI Centre	Ceiling Fan	2	80	7	8	208	233
23	Accounts Branch	Ceiling Fan	2	80	7	8	208	233
24	Accounts Branch	Air Cooler	1	125	6	7	182	137
25	Accounts Branch	Exhaust Fan	2	30	6	8	208	75
26	MOF Office	Ceiling Fan	1	80	6	8	208	100
27	MOF Office	Air Cooler	1	125	5	8	208	130
28	MOF Office	Exhaust Fan	1	30	6	8	208	37
29	MOP Office	Ceiling Fan	1	80	6	8	208	100
30	MOP Office	Split AC	1	1650	5	5	130	1,073
31	Death & Birth Branch	Ceiling Fan	1	80	7	8	208	116
32	Death & Birth Branch	Air Cooler	1	125	6	8	208	156
33	Death & Birth Branch	Exhaust Fan	1	30	7	8	208	44
34	Engineer Wing	Ceiling Fan	1	80	7	8	208	116
35	Engineer Wing	Exhaust Fan	1	30	4	8	208	25
36	Finance Computer Room	Ceiling Fan	1	80	8	8	208	133
37	Assistant Director	Ceiling Fan	1	80	7	8	208	116
38	MOI Office	Ceiling Fan	1	80	7	8	208	116
39	MOI Office	Window AC	1	5000	4	5	130	2,600
40	MOI Office	Exhaust Fan	1	30	6	8	208	37
41	Meeting Hall	Bracket Fan	11	50	2	8	208	229
42	Meeting Hall	Pedestal Fan	1	125	1	8	208	26
43	Election Room	Pedestal Fan	1	125	6	8	208	156
44	Gallery 4	Ceiling Fan	1	80	8	8	208	133
45	Record Room	Ceiling Fan	2	80	7	8	208	233
46	Record Room	Exhaust Fan	2	30	6	8	208	75
47	Store	Ceiling Fan	2	80	2	8	208	67
48	Store	Pedestal Fan	1	125	2	8	208	52
49	Store 2	Ceiling Fan	2	80	2	8	208	67
50	Union Office	Ceiling Fan	2	80	6	8	208	200
51	Tax Clerk	Ceiling Fan	2	80	7	8	208	233
52	Tax Clerk	Exhaust Fan	1	30	5	8	208	31
	Total							15,526

Client Name	Punjab Municipal Development Fund Company (PMDFC) Contract No. F		PK-PMDFC-31821	.2-CS-CQS
Assignment	Assignment No-II: Energy Audit & Management		Version	02
Municipal Committee Kamalia, Punjab			Page 52 of 88	

Table 32: Number of Lighting Unit in Office Buildings of the MC

	Table 32: Number of Lighting Unit in Office Buildings of the MC								
Sr. No	Name of Room/ Location	Type of Lighting Equipment	Count of Equipment	Capacity in	Daily operating		Annual Energy consumption		
				Watts	hours ⁹	year	(kWh/year)		
			Slaughter House						
1	Hall No. 1	ILB	5	100	8	312	1,248		
2	Hall No. 1	LED	2	12	8	312	60		
3	Hall No. 2	LED	11	12	8	312	329		
4	Washroom	LED	1	12	4	312	15		
5	Doctor Room	LED	1	12	8	312	30		
			Fire Brigade						
1	Office	LED	1	18	12	312	67		
2	Outside	LED	1	18	10	312	56		
			Ramzan Bazar						
1	Counter 2	LED	1	12	10	312	37		
2	Counter 3	LED	1	12	10	312	37		
3	Counter 6	LED	1	12	10	312	37		
4	Counter 6	LED	4	12	10	312	150		
5	Counter 7	ILB	1	100	10	312	312		
6	Counter 7	LED	2	12	10	312	75		
7	Counter 10	ILB	1	100	10	312	312		
			MC Mosque						
1	Main Hall	LED	3	18	5	312	84		
2	Main Hall	LED	6	12	5	312	112		
3	Outside	LED	2	12	8	312	60		
4	Outside	LED	2	120	12	312	899		
1	Administrative office	LED	5	20	4	312	125		
2	Administrative Retiring Room	LED	2	18	4	312	45		
3	Administrative Retiring Room	Tube Light	1	40	4	312	50		
4	Administrative Retiring Room	LED	2	12	4	312	30		
5	Administrative Retiring Room	LED	4	18	4	312	90		
6	Operator Room	ILB	1	100	2	312	62		
7	Operator Room	Tube Light	2	40	0	312	0		
8	Operator Room	CFL	3	23	7	312	151		
9	MOR Office	LED	1	12	6	312	22		
10	MOR Office	LED	2	18	6	312	67		
11	Co-office	LED	7	20	6	312	262		
12	Co-office	LED	2	12	6	312	45		
13	Co P.A	LED	2	18	8	312	90		
14	Co P.A	LED	2	20	8	312	100		
15	Gallery 1	LED	6	18	8	312	270		
16	Sanitation Branch	ILB	1	100	3	312	94		
17	Sanitation Branch	LED	3	18	8	312	135		
	Januarion Branch	1 220	J	10	<u> </u>	J12	155		

⁹ "Daily operating hours" is based on interview with the MC staff (IWC)

		()			
Client Name		Punjab Municipal Development Fund Company (PMDFC)	Contract No.	PK-PMDFC-318212-CS-CQS	
	Assignment	Assignment No-II: Energy Audit & Management		Version	02
	Municipal Committee	Kamalia, Punjab		Page 53 of 88	

Sr. No	Name of Room/ Location	Type of Lighting Equipment	Count of Equipment	Capacity in	Daily operating	Operating days per	Annual Energy consumption
				Watts	hours ⁹	year	(kWh/year)
18	Divorce Branch	Tube Light	2	40	6	312	150
19	Divorce Branch	CFL	2	23	8	312	115
20	Water Work Branch	LED	1	12	8	312	30
21	Patwari office	CFL	3	23	6	312	129
22	Patwari office	LED	1	18	6	312	34
23	Gallery 2	CFL	2	23	8	312	115
24	Gallery 2	LED	1	18	8	312	45
25	Water House	Tube Light	2	40	0	312	0
26	Water House	CFL	3	23	4	312	86
27	Water House	LED	1	12	4	312	15
28	Water House	LED	1	18	4	312	22
29	IPI Center	CFL	2	23	0	312	0
30	IPI Center	LED	2	18	8	312	90
31	IPI Center	LED	1	12	8	312	30
32	Accounts Branch	LED	2	30	8	312	150
33	Accounts Branch	LED	2	18	8	312	90
34	Accounts Branch	LED	1	12	8	312	30
35	MOF office	Tube Light	1	40	6	312	75
36	MOF office	LED	3	20	7	312	131
37	MOF office	LED	1	18	7	312	39
38	MOP office	LED	4	20	7	312	175
39	MOP office	LED	1	12	4	312	15
40	Death & Divorce Branch	Tube Light	2	40	0	312	0
41	Death & Divorce Branch	CFL	3	23	8	312	172
42	Death & Divorce Branch	LED	1	12	8	312	30
43	Engineering Wing	Tube Light	2	40	0	312	0
44	Engineering Wing	CFL	1	23	8	312	57
45	Engineering Wing	LED	2	18	8	312	90
46	Engineering Wing	LED	1	12	6	312	22
47	Finance Computer Room	LED	5	18	8	312	225
48	Gallery 3	CFL	2	23	8	312	115
49	Assistant Director Audit Accounts	ILB	1	100	2	312	62
50	Assistant Director Audit Accounts	LED	7	18	7	312	275
51	MOI Office	LED	3	18	8	312	135
52	MOI Office	LED	3	12	8	312	90
53	Meeting hall	Tube Light	16	40	2	312	399
54	Meeting hall	CFL	10	23	2	312	144
55	Electrician Room	Tube Light	2	40	0	312	0
56	Electrician Room	LED	1	30	8	312	75
57	Electrician Room	LED	1	18	8	312	45
58	Gallery 4	CFL	1	23	8	312	57
59	Gallery 4	LED	1	18	8	312	45
60	Record Room MOI	LED	5	12	0	312	0
	Client Name	Punish Municipal Development Fur	d Common (DNADEC)		Contract No PK-PM	DEC-318212-CS-COS	•

Client Name	Punjab Municipal Development Fund Company (PMDFC)	Contract No.	PK-PMDFC-31821	.2-CS-CQS
Assignment	Assignment No-II: Energy Audit & Management		Version	02
Municipal Committee	Kamalia, Punjab		Page 54 of 88	

Sr. No	Name of Room/ Location	Type of Lighting Equipment	Count of Equipment	Capacity in Watts	Daily operating hours ⁹	Operating days per year	Annual Energy consumption (kWh/year)
61	Record Room MOI	LED	2	18	8	312	90
62	Record Room MOI	LED	1	30	8	312	75
63	Record Room MOI	LED	2	7	8	312	35
64	Record Room MOI	Zero Bulb	1	12	8	312	30
65	Store	ILB	1	100	2	312	62
66	Store 2	Tube Light	2	40	2	312	50
67	Union office	Tube Light	2	40	6	312	150
68	Outside	LED	6	120	12	312	2,696
69	Tax Clerk	Tube Light	3	40	0	312	0
70	Tax Clerk	CFL	1	23	6	312	43
71	Tax Clerk	LED	3	18	8	312	135
	Total						12,528

Client Name	Punjab Municipal Development Fund Company (PMDFC)	PK-PMDFC-318212-CS-CQS		
Assignment	nent Assignment No-II: Energy Audit & Management			
Municipal Committee	Kamalia, Punjab		Page 55 of 88	

5.3 Baseline Energy Consumption Trend

Energy source used in buildings at the Municipality for electricity are summarized hereunder.

Table 33: Energy consumption in Office Buildings

SI No.	Description	Unit	Value ¹⁰
1	Annual Electricity Consumption	kWh	34,568
2	Annual NG Consumption	MMBTU	N/A
3	Annual Water Consumption	m³	Not metered

¹⁰ Based on Utility Bills

basea on other bin	9				
Client Name	Punjab Municipal Development Fund Company (PMDFC)	Contract No.	PK-PMDFC-31821	2-CS-CQS	
Assignment	Assignment No-II: Energy Audit & Management		Version	02	
Municipal Committee	Kamalia, Punjab		Page 56 of 88		

A comparison of current electricity consumption by the MC's streetlights compared to results of the survey activity carried out in 2019, is presented in the following table:

			ntional sets	Energy Co	nsumption	Actual Energy Savings (kWh/yr)	К	PI		
	Sr. #	Parameter	Year 2018 - 2019	Year 2022 - 2023	Year 2018 - 2019 (kWh/yr)	Year 2022 - 2023 (kWh/yr)	kWh/yr	Year 2018 - 2019	Year 2022 - 2023	Comments
	1	Buildings	4	6	38,701	34,568	4,133	2.71 kWh/m2	2.42 kWh/m2	General bus stand building and Ramzan Bazar were not included in the previous assessment, therefore, for the purpose of this comparison, the energy consumption of these buildings has not been considered in the overall energy consumption and KPI calculations.

Analysis of the replacement proposed to the MC and the current on-ground situation is the presented in the following tables.

Client Name	Punjab Municipal Development Fund Company (PMDFC)	Contract No.	PK-PMDFC-31821	2-CS-CQS
Assignment	Assignment No-II: Energy Audit & Management		Version	02
Municipal Committee	Kamalia, Punjab		Page 57 of 88	

Table 34: Cooling Equipment Comparison

Initial Audit (2019) Recent Audit (2023)								
Building Name	Type of Cooling Equipment	Count	Proposed Replacements	Count				
MC Office	Exhaust Fan	3	0	16				
MC Office	Ceiling Fan	36	0	37				
MC Office	Air Cooler	8	0	7				
MC Office	Split AC	1	0	1				
MC Office	Window AC	4	4	3				
MC Office	Inverter	-	-	1				
MC Office	Pedestal Fan	-	-	3				
MC Office	Bracket Fan	14	0	13				
Fire Brigade	Ceiling Fan	1	0	1				
Mosque	Ceiling Fan	13	0	14				
Mosque	Air Cooler	-	-	2				
Mosque	Bracket Fan	-	-	1				

Table 35: Lighting Equipment Comparison

	Initial Aud	Initial Audit (2019)			
Building Name	Type of Cooling Equipment	Count	Proposed Replacements	Count	
MC Office	Tube Light	73	73	37	
MC Office	LED	97	0	117	
MC Office	Incandescent Light Bulb	2	2	4	
MC Office	CFL	10	10	33	
Fire Brigade	Incandescent Light Bulb	1	1	0	
Fire Brigade	LED	-	-	2	
Mosque	LED	16	0	13	
Slaughter House	Incandescent Light Bulb	17	17	5	

·		. p	p	
Client Name	Punjab Municipal Development Fund Company (PMDFC)	Contract No.	PK-PMDFC-31821	L2-CS-CQS
Assignment	Assignment No-II: Energy Audit & Management		Version	02
Municipal Committee	Kamalia, Punjab		Page 58 of 88	

Table 36: Annual Units (kWh) Comparison

Building Name	Initial Audit (2019) kWh	Recent Audit (2023) kWh	Comments
MC Office	28,484	27,508	General bus stand building and Ramzan Bazar were not
Fire Brigade	703	412	included in the previous assessment, therefore, for the
Mosque	6,164	753	purpose of this comparison, the energy consumption of
Slaughter House	3,350	5,895	these buildings has not been considered in the overall
Overall	38,701	34,568	energy consumption and KPI calculations.

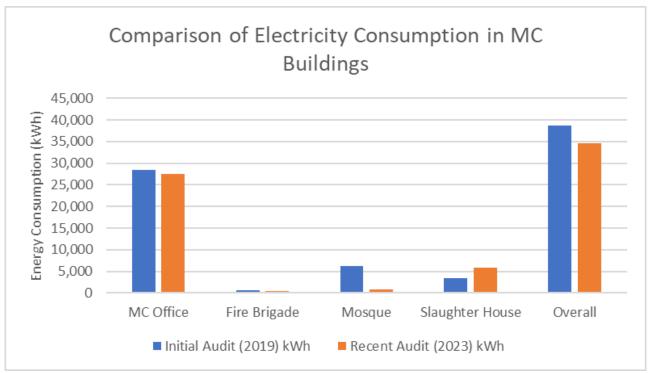


Figure 13:Comparison of Electricity Consumption in MC Buildings

5.4 Maintenance Logs of Buildings

No record was available with the MC, for the maintenance, replacement and retrofitting (if any) that took place in the office buildings during past few years.

Client Name	Punjab Municipal Development Fund Company (PMDFC) Contract No.		PK-PMDFC-318212-CS-C	
Assignment	Assignment No-II: Energy Audit & Management		Version	02
Municipal Committee Kamalia, Punjab				

6 Solar Assessment for MC Kamalia

Solar site assessment comprises identification of practical potential to install solar PV projects from the theoretical potential. This is done through a detailed site survey which includes site location assessment, photo-montage considerations and grid integration scheme etc. Given below is the Consultant's assessment of the solar potential at each location. The electrical system at MC Kamalia is 100% dependent on the Grid. FESCO is the distribution company which is responsible for providing electricity to the site.

As per the inventory, there are six buildings/sites that are owned and operated by MC.

All the MC operated buildings including MC Main Office Building, Bus Stand, Slaughter House, Fire Brigade, Ramzan Bazar and MC Mosque have single phase 220V electrical connection. However, the single-phase connections are not eligible for net metering, therefore, the Consultant has only carried out detailed assessment of single-phase connection that exceeds above 5 kW based on their historical electricity bill. Metering details of each building is presented below.

Table 37: Metering details at MC Kamalia

Sr. No.	Building Name	Unique ID	Billing Reference Number	Sanctioned Load (kW)	Tariff Category
		81206123	12133711342000 (1ф)	3	A-3a (66)
1	Main MC Office Building		12133711341200 (1ф)	1	A-3a (66
			12133711342200 (1ф)	3	A-1a (01)
			21133711341201 (1ф)	4	B1 (07)
2	Bus Stand	81206123-2	08133710790302 (1ф)	3	A-2a (04)
3	Slaughter House	81206111	08133710785800 (1ф)	1	A-3a (66)
4	Fire Brigade	51406245	12133711345000 (1ф)	3	A-2a (04)
5	Ramzan Bazar	81206123-1	19133711958700 (1ф)	1	A-3a (66)
6	MC Mosque	51406244	12133711341500 (1ф)	3	A-1a (01)

6.1 Main MC Office Building

The project site i.e. Main MC Office Building is located near Kamalia, Toba Tek Singh District, Punjab, Pakistan while the geographical co-ordinates of location are 30.725354°N (latitude) and 72.648636°E (longitude).

Client Name	Punjab Municipal Development Fund Company (PMDFC)	Contract No.	PK-PMDFC-318212-CS-CQS	
Assignment	Assignment No-II: Energy Audit & Management		Version	02
Municipal Committee Kamalia, Punjab		Page 60 of 88		







Figure 15: Aerial View of Main MC Office building

6.1.1 Solar System Requirement

Based on the analysis of energy bills from March 2022 to February 2023, it is identified that the annual energy consumption of Main MC Office Building is 27,508 kWh. Based on the annual energy consumption, the Consultant has estimated the solar system requirement of the building, which is presented below in the following table.

Table 38:Solar System Requirement

Sr. No.	Meter Reference Number	Annual Energy Consumption (kWh)	Average Energy Consumption (kWh/month)	Peak Energy Consumption kWh/month	Solar system requirement (kW)		
1	12133711342000	6,776	565	1,157 ¹¹	5		
2	12133711341200	10,969	914	1,150 ¹²	8		
3	12133711342200	8,350	696	1,773 ¹³	6		
4	21133711341201	1,413	118	463 ¹⁴	1		
	Total						

Note: Based on the assessment of the historical billings it is identified that the total system requirement of four single-phase electrical connections at this site is **20 kW**. However, it is highly recommended to replace this single-phase connection to three-phase connection before the installation of solar system as estimated by the Consultant.

6.1.2 Roof Assessment

As per the Consultant's assessment, the total area of the Main MC Office Building is 141,007 ft² whereas, the total area of rooftop available for the solar installation is 12,381 ft². The area assumed for system installation is clear roof space area, which is exclusive of shading areas due to any obstructions like water tank, parapet wall, any nearest heighted building, mumty room, air vents, sky lights and trees.

¹⁴ This energy consumption peak is from the month of August, 2022.

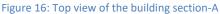
rins chergy consu	inputon peak is not in the month of hagast, 2022.			
Client Name Punjab Municipal Development Fund Company (PMDFC)		Contract No.	PK-PMDFC-31	L8212-CS-CQS
Assignment	Assignment No-II: Energy Audit & Management		Version	02
Municipal Committee	Kamalia, Punjab		Page 61 of 88	

¹¹ This energy consumption peak is from the month of April, 2022.

¹² This energy consumption peak is from the month of August, 2022.

¹³ This energy consumption peak is from the month of July, 2022.





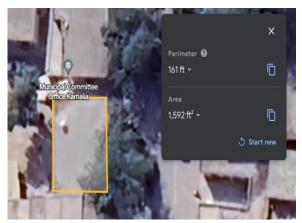


Figure 17: Top view of the building section-B

After the detailed assessment, The Consultant has identified three locations for the installation of rooftop solar systems. Geographical representation of these location is shown in the figures below.

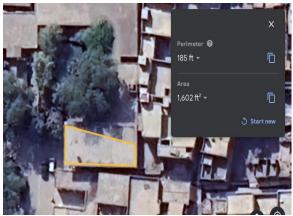


Figure 18: Location for Installation-A



Figure 19: Location for Installation-B

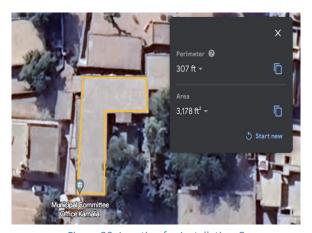


Figure 20: Location for Installation-C

Table 39: System Size Calculation with Respect to Area

Parameters	Location – A	Location – B	Location – C	Total
Area availability (ft²)	1,602	2,917	3,178	7,697
Solar system capacity (kW)	16	29	32	77

Client Name	Punjab Municipal Development Fund Company (PMDFC)	Contract No.	PK-PMDFC-318212-CS-CQS	
Assignment	Assignment No-II: Energy Audit & Management		Version	02
Municipal Committee Kamalia, Punjab		Page 62 of 88		

6.2 Bus Stand

The project site i.e. Bus Stand is located near Kamalia, Toba Tek Singh District, Punjab, Pakistan while the geographical co-ordinates of location are 30.7080277°N (latitude) and 72.6526666°E (longitude).





Figure 21: Front view of the Bus Stand

Figure 22: Aerial view of the Bus Stand

6.2.1 Solar System Requirement

Based on the analysis of energy bills from April 2022 to March 2023, it is identified that the annual energy consumption of Bus Stand is 3,102 kWh with the peak electricity consumption of 309 kWh in January 2023. Based on the annual energy consumption, the Consultant has estimated the solar system requirement of the building, which is presented below in the following table.

Table 40: Solar System Requirement

Sr. No.	Metre Reference Number	Annual Energy Consumption (kWh)	Average Energy Consumption (kWh/month)	Peak Energy Consumption kWh/month	Solar system requirement (kW)
1	08133710790302	3,102	259	309	2

Note: Based on the analysis of the historical billings it is identified that the system requirement for this site is **2 kW** with a single-phase connection furthermore as building is connected to the national grid through a single-phase electricity connection, it is not recommended to install the solar system at this site.

6.3 Slaughter House

The project site i.e. Slaughter House is located near Kamalia, Toba Tek Singh District, Punjab, Pakistan while the geographical co-ordinates of location are 30.73789°N (latitude) and 72.62993°E (longitude).

Client Name	Punjab Municipal Development Fund Company (PMDFC)	Contract No.	PK-PMDFC-318212-CS-CQS	
Assignment	Assignment No-II: Energy Audit & Management		Version	02
Municipal Committee Kamalia, Punjab		Page 63 of 88		







Figure 24: Aerial view of Slaughterhouse

6.3.1 Solar System Requirement

Based on the analysis of energy bills from April 2022 to March 2023, it is identified that the annual energy consumption Slaughterhouse is 5,895 kWh with the peak electricity consumption of 802 kWh in May 2022. Based on the annual energy consumption, the Consultant has estimated the solar system requirement of the building, which is presented below in the following table.

Table 41: Solar System Requirement

Sr. No.	Metre Reference Number	Annual Energy Consumption (kWh)	Average Energy Consumption (kWh/month)	Peak Energy Consumption kWh/month	Solar system requirement (kW)
1	08133710785800	5,895	491	802	4

Note: Based on the analysis of the historical billings it is identified that the system requirement for this site is **4 kW** with a single-phase connection furthermore as building is connected to the national grid through a single-phase electricity connection, it is not recommended to install the solar system at this site.

6.4 MC Mosque

The project site i.e. MC Mosque is located near Kamalia, Toba Tek Singh District, Punjab, Pakistan while the geographical co-ordinates of location are 30.72528°N (latitude) and 72.64904°E (longitude).



Figure 25: Aerial View of MC Mosque

Client Name	Punjab Municipal Development Fund Company (PMDFC)	Contract No.	PK-PMDFC-31821	.2-CS-CQS
Assignment	Assignment No-II: Energy Audit & Management		Version	02
Municipal Committee Kamalia, Punjab		Page 64 of 88		

6.4.1 Solar System Requirement

Based on the analysis of energy bills from June 2022 to May2023, it is identified that the annual energy consumption of MC Mosque is 753 kWh with the peak electricity consumption of 123 kWh in August 2023. Based on the annual energy consumption, the Consultant has estimated the solar system requirement of the building, which is presented below in the following table.

Table 42: Solar System Requirement

Sr. No.	Metre Reference Number	Annual Energy Consumption (kWh)	Average Energy Consumption (kWh/month)	Peak Energy Consumption kWh/month	Solar system requirement (kW)
1	12133711341500	753	63	123	1

Note: Based on the analysis of the historical billings it is identified that the system requirement for this site is **1 kW** with a single-phase connection furthermore as building is connected to the national grid through a single-phase electricity connection, it is not recommended to install the solar system at this site.

6.5 Ramzan Bazar

The project site i.e. Ramzan Bazar is located near Katchery Road, Kamalia, Toba Tek Singh District, Punjab, Pakistan while the geographical co-ordinates of location are 30.72763889°N (latitude) and 72.65627778°E (longitude).



Figure 26: Front view of Ramzan Bazar



Figure 27: Aerial view of Ramzan Bazar

6.5.1 Solar System Requirement

Based on the analysis of energy bills from March 2022 to February 2023, it is identified that the annual energy consumption of Ramzan Bazar is 4,384 kWh with the peak electricity consumption of 978 kWh in April 2023. Based on the annual energy consumption, the Consultant has estimated the solar system requirement of the building, which is presented below in the following table.

Table 43: Solar System Requirement

Sr. No.	Metre Reference Number	Annual Energy Consumption (kWh)	Average Energy Consumption (kWh/month)	Peak Energy Consumption kWh/month	Solar system requirement (kW)
1	19133711958700	4,384	365	978	3

Client Name	Punjab Municipal Development Fund Company (PMDFC)	Contract No.	PK-PMDFC-31821	.2-CS-CQS
Assignment	Assignment No-II: Energy Audit & Management		Version	02
Municipal Committee Kamalia, Punjab		Page 65 of 88		

Note: Based on the analysis of the historical billings it is identified that the system requirement for this site is **3 kW** with a single-phase connection furthermore as building is connected to the national grid through a single-phase electricity connection, it is not recommended to install the solar system at this site.

6.6 Fire Brigade

The project site i.e. Fire Brigade is located Kamalia, Toba Tek Singh District, Punjab, Pakistan while the geographical co-ordinates of location are 30.72494444°N (latitude) and 72.64919444°E (longitude).



Figure 28: Aerial view of Fire Brigade

6.6.1 Solar System Requirement

Based on the analysis of energy bills from June 2022 to May 2023, it is identified that the annual energy consumption of Fire Brigade is 412 kWh with the peak electricity consumption of 66 kWh in May 2023. Based on the annual energy consumption, the Consultant has estimated the solar system requirement of the building, which is presented below in the following table.

Sr. No.	Metre Reference Number	Annual Energy Consumption (kWh)	Average Energy Consumption (kWh/month)	Peak Energy Consumption kWh/month	Solar system requirement (kW)
1	12133711345000	412	34	66	1

Table 44: Solar System Requirement

Note: Based on the analysis of the historical billings it is identified that the system requirement for this site is **1 kW** with a single-phase connection furthermore as building is connected to the national grid through a single-phase electricity connection, it is not recommended to install the solar system at this site.

6.7 Net Metering Consideration

With the rising costs of electricity in Pakistan and owning to unreliable grid supply, an ever increasing number of industries and commercial organizations are turning to captive solar solutions. There has been a strong surge in domestic installation of rooftop photovoltaic panels in larger cities. For projects under 1 MW, net metering regulations came into effect in September 2015.

The key highlights of net-metering regulation are as follows:

Client Name	Punjab Municipal Development Fund Company (PMDFC)	Contract No.	PK-PMDFC-3182	12-CS-CQS
Assignment	Assignment No-II: Energy Audit & Management		Version	02
Municipal Committee	Kamalia. Puniab		Page 66 of 88	

- Any three phase consumers (residential, commercial and industrial) will be considered eligible for the net metering system.
- Only plants installed and commissioned by AEDB registered vendors/consultants shall be eligible for net metering.
- Any empty space on the roof or facades of buildings, car parking, garages, factory or industrial
 buildings or sheds or similar buildings or at land within own premise of the consumer or any other
 suitable area where utility meter exists, is acceptable by the utility.
- Interconnection standards shall comply with the interconnection rules and standards set by the Utility or other relevant governing authority.
- 150% on the customer's sanctioned load is specified as the maximum permissible generator size (installed output DC capacity).
- The maximum output DC capacity of the installed RE system for Net Metering cannot be more than 1 MW.
- Load flow study for the facility having capacity up to 250kW is not required.
- The NOC by Electrical Inspector is not required for Net Metering of a system below 250 kW capacity.
 - In case the kWh supplied by Distribution Company exceed the kWh supplied by Distributed Generator, the Distributed Generator shall be billed for the net kWh in accordance with the Applicable Tariff.
 - The tariff payable by the Distribution Company shall only be the off-peak rate of the respective consumer category of the respective month.
- The equipment installed for net metering shall be capable of accurately measuring the flow of electricity in two directions.
- The net meter shall conform to the specifications mentioned in Net metering regulation or approved by relevant authority (Utility or NEPRA).
- A Distributed Generator shall be responsible for all costs associated with Interconnection Facilities up to the Interconnection Point including metering installation
- A variation of ±5%in Voltage and ±1% in frequency is permissible to the nominal voltage and frequency respectively
- The Distributed Generator will furnish and install a manual disconnect device that has a visual break to isolate the Distributed Generation Facility from the Distribution facilities
- The grid connected inverters and generators shall comply with Underwriter Laboratories UL 1741 standard (Inverters, Converters, Controllers and Interconnection System Equipment for Use with Distributed Energy Resources) which addresses the electrical interconnection design of various forms of generating equipment, IEEE 1547 2003, IEC 61215, EN
- The Distributed Generator shall not have any right to utilize Distribution Company's Interconnection Facilities for the sale of electricity to any other person.

6.7.1 Net-metering application procedure

The net-metering application procedure applicable for all types of eligible consumers as per Net-metering regulation is explained **below**.

• Any person who meets the requirements of a Distributed Generator as defined under the regulations 2(k) is eligible for submitting application. Regulation 2(k) states the definition of a Distributed Generator as "a Distribution Company's 3 Phase 400V or 11 kV consumer i.e: domestic, commercial

Client Name	Punjab Municipal Development Fund Company (PMDFC)	Contract No.	PK-PMDFC-31821	2-CS-CQS
Assignment	Assignment No-II: Energy Audit & Management		Version	02
Municipal Committee	Kamalia, Punjab		Page 67 of 88	

- or industrial and who owns and/or operates the Distributed Generation **Facility and** is responsible for the rights and regulations related to the agreement and licensed by the Authority under these regulations".
- Application to Distribution Company along with necessary documents shall be submitted by intending Distributed Generator.
- Within five working days of receiving an Application, the Distribution Company shall acknowledge its
 receipt and inform the Applicant whether the Application is completed in all respect. Provided that in
 case of any missing information or documents the Applicant shall provide the same to Distribution
 Company within seven working days of being informed by Distribution Company.
- Upon being satisfied that the Application is complete in all respect, the Distribution Company shall
 perform an initial review (20 days) to determine whether the Applicant qualifies for Interconnection
 Facility or may qualify subject to additional requirements.
- In case the initial review reveals that the proposed facility is not technically feasible, the Distribution Company shall return the Application and communicate the reasons to the Applicant within three working days after the completion of initial review.
- For connections up to 250 kW, no technical feasibility study is needed. Power Ministry, GOP has
 directed DISCOs to carry out relevant technical studies and approve the connections at sub-division
 level. If the DISCO is satisfied that the Applicant qualifies as a DG, then the DISCO and DG will enter
 into an agreement.
- The DISCO office will send the copy of the Agreement between DISCO and DG to NEPRA along with application for issuance of Generation License (GL). NEPRA will issue GL within forty (40) hours of submission of application by DISCOs.
- After the Agreement. DISCO will issue the Connection Charge Estimate, if any, to the Applicant for the proposed interconnection facility up to the interconnection point including net metering installation (it is the Applicant's choice to purchase Net Meter from DISCO or open market)
- The Applicant shall make the payment of Connection Charge Estimate within twenty days of its issuance.
- Within Thirty (30) days of payment by Applicant, the DISCO office will install and commission the proposed interconnection facility after the confirmation of GL license to the DG by NEPRA.

Client Name	Punjab Municipal Development Fund Company (PMDFC)	Contract No.	PK-PMDFC-31821	2-CS-CQS
Assignment	Assignment No-II: Energy Audit & Management		Version	02
Municipal Committee	Kamalia, Punjab		Page 68 of 88	

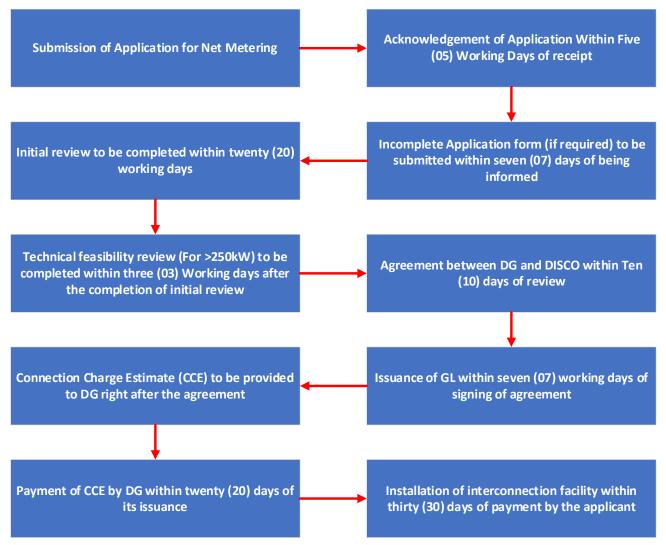


Figure 29: Pakistan Net Metering Application Process

The Consultant strongly recommends that net metering facility be utilized in the PV system design for municipal buildings. The basis of this recommendation is based on the nature of the loads. During the day, solar can supplement the electronic, lighting, and cooling loads while exporting the excess energy to the Grid.

7 Recommended Energy Efficiency Measures

For all municipalities, the recommended EE measures are categorized into high, medium and low priority measures. High priority EE measures are those which shall be implemented immediately (within 1 year) to meet the baseline demand, medium term measures may be implemented in the near future (within 2-3 years' time) and low priority measures may be implemented in the remote future (within 3-5 years' time).

Client Name Punjab Municipal Development Fund Company (PMDFC) Contract		Contract No.	PK-PMDFC-31821	2-CS-CQS
Assignment	Assignment No-II: Energy Audit & Management		Version	02
Municipal Committee Kamalia, Punjab			Page 69 of 88	

7.1 Energy Efficiency Measures for Water Pumps & Wastewater Disposal System

7.1.1 High Priority Energy Efficiency Measure: Replacement of Pumpset

Description

Replacement of Pumpset at (Nadar Anad (Ravi Town) - Unique ID: 81206105)

Study & Investigation

Efficiency of existing water pumpset was tested by simultaneous measurements of flow, head & power and was found out to be 46%.

Recommended Action

Replacement of Pump with new PECO 12MC 3-Stage pumpset is recommended to get better efficiency. New energy efficient pumpset will have following impact:

- Negligible maintenance (during the first 3 years of its operation)
- Reduced electricity consumption and less operational hours.

Saving Assessment

Table 45: Saving & cost benefit for pumpset replacement

Parameters	Unit	Values
Design Flow of Existing Pump	m³/h	204
Design Head of Existing Pump	ft	210
Design Motor Power of Existing Pump	kW	60
Measured Flow	m³/h	203
Measured Head	m	28.8
Measured Motor Power	kW	40.87
Pump Efficiency	%	46%
Existing Operational Hours	h	5.0
Proposed Pump Flow	m³/h	204
Proposed Head	m	46
Power Consumption of Proposed Pump	kW	28.0
Motor Size of Proposed Pump	hp	50.0
Operational Hours of Proposed Pump	h	5.0
Pump Operational Days	days	330
Efficiency	%	85%
Energy Required by Existing Pump	kWh/y	67,430
Energy Required by Proposed Pump	kWh/y	45,979
Saving Potential	kWh/y	21,451
Cost of Power (Grid)	US \$/kWh	0.16
Saving Potential	US\$	3,445
Investment	US\$	5,245
Simple Payback Period	months	18

7.1.2 High Priority Energy Efficiency Measure: Replacement of Pumpset

Description

Replacement of Pumpset at (Mai Khanwali chungi - Unique ID: 81206106)

Study & Investigation

Client Name	Punjab Municipal Development Fund Company (PMDFC)	Contract No.	PK-PMDFC-31	.8212-CS-CQS
Assignment	Assignment No-II: Energy Audit & Management		Version	02
Municipal Committee	Kamalia, Punjab		Page 70 of 88	

Efficiency of existing water pumpset was tested by simultaneous measurements of flow, head & power and was found out to be 39%.

Recommended Action

Replacement of Pump with new PECO 12MC 3-Stage pumpset is recommended to get better efficiency. New energy efficient pumpset will have following impact:

- Negligible maintenance (during the first 3 years of its operation)
- Reduced electricity consumption and less operational hours.

Saving Assessment

Table 46: Saving & cost benefit for pumpset replacement

Parameters	Unit	Values
Design Flow of Existing Pump	m³/h	204
Design Head of Existing Pump	ft	210
Design Motor Power of Existing Pump	kW	60
Measured Flow	m³/h	203
Measured Head	m	29.0
Measured Motor Power	kW	48.20
Pump Efficiency	%	39%
Existing Operational Hours	h	5.0
Proposed Pump Flow	m³/h	204
Proposed Head	m	46
Power Consumption of Proposed Pump	kW	28.0
Motor Size of Proposed Pump	hp	50.0
Operational Hours of Proposed Pump	h	5.0
Pump Operational Days	days	330
Efficiency	%	85%
Energy Required by Existing Pump	kWh/y	79,530
Energy Required by Proposed Pump	kWh/y	45,999
Saving Potential	kWh/y	33,531
Cost of Power (Grid)	US \$/kWh	0.16
Saving Potential	US \$	5,385
Investment	US \$	5,245
Simple Payback Period	months	12

Client Name Punjab Municipal Development Fund Company (PMDFC) Contract No.		. PK-PMDFC-318212-CS-CQS		
Assignment	Assignment No-II: Energy Audit & Management		Version	02
Municipal Committee Kamalia, Punjab		Page 71 of 88		

7.1.3 High Priority Energy Efficiency Measure: Replacement of Pumpset

Description

Replacement of Pumpset at (Bhalla Chowk - Unique ID: 81206114)

Study & Investigation

Efficiency of existing water pumpset was tested by simultaneous measurements of flow, head & power and was found out to be 43%.

Recommended Action

Replacement of Pump with new PECO 12MC 3-Stage pumpset is recommended to get better efficiency. New energy efficient pumpset will have following impact:

- Negligible maintenance (during the first 3 years of its operation)
- Reduced electricity consumption and less operational hours.

Saving Assessment

Table 47: Saving & cost benefit for pumpset replacement

Parameters	Unit	Values
Design Flow of Existing Pump	m³/h	204
Design Head of Existing Pump	ft	210
Design Motor Power of Existing Pump	kW	60
Measured Flow	m³/h	335
Measured Head	m	20.0
Measured Motor Power	kW	49.80
Pump Efficiency	%	43%
Existing Operational Hours	h	5.0
Proposed Pump Flow	m³/h	204
Proposed Head	m	46
Power Consumption of Proposed Pump	kW	28.0
Motor Size of Proposed Pump	hp	50.0
Operational Hours of Proposed Pump	h	8.2
Pump Operational Days	days	330
Efficiency	%	85%
Energy Required by Existing Pump	kWh/y	82,170
Energy Required by Proposed Pump	kWh/y	75,773
Saving Potential	kWh/y	6,397
Cost of Power (Grid)	US \$/kWh	0.16
Saving Potential	US \$	1,027
Investment	US\$	5,245
Simple Payback Period	months	61

Client Name Punjab Municipal Development Fund Company (PMDFC) Contract No.		. PK-PMDFC-318212-CS-CQ		
Assignment	Assignment No-II: Energy Audit & Management		Version	02
Municipal Committee Kamalia, Punjab				

7.1.4 High Priority Energy Efficiency Measure: Replacement of Pumpset

Description

Replacement of Pumpset at (Mohallah Dulma Thattha - Unique ID: 81206118)

Study & Investigation

Efficiency of existing water pumpset was tested by simultaneous measurements of flow, head & power and was found out to be 39%.

Recommended Action

Replacement of Pump with new PECO 12MC 3-Stage pumpset is recommended to get better efficiency. New energy efficient pumpset will have following impact:

- Negligible maintenance (during the first 3 years of its operation)
- Reduced electricity consumption and less operational hours.

Saving Assessment

Table 48: Saving & cost benefit for pumpset replacement

Parameters Parameters	Unit	Values
Design Flow of Existing Pump	m³/h	204
Design Head of Existing Pump	ft	210
Design Motor Power of Existing Pump	kW	60
Measured Flow	m³/h	327
Measured Head	m	18.5
Measured Motor Power	kW	50.13
Pump Efficiency	%	39%
Existing Operational Hours	h	4.0
Proposed Pump Flow	m³/h	204
Proposed Head	m	46
Power Consumption of Proposed Pump	kW	28.0
Motor Size of Proposed Pump	hp	50.0
Operational Hours of Proposed Pump	h	6.4
Pump Operational Days	days	330
Efficiency	%	85%
Energy Required by Existing Pump	kWh/y	66,176
Energy Required by Proposed Pump	kWh/y	59,247
Saving Potential	kWh/y	6,929
Cost of Power (Grid)	US \$/kWh	0.16
Saving Potential	US \$	1,113
Investment	US\$	5,245
Simple Payback Period	months	57

Client Name	Punjab Municipal Development Fund Company (PMDFC)	Contract No.	PK-PMDFC-31821	2-CS-CQS
Assignment	Assignment No-II: Energy Audit & Management		Version	02
Municipal Committee	Kamalia, Punjab		Page 73 of 88	

7.1.5 High Priority Energy Efficiency Measure: Replacement of Pumpset

Description

Replacement of Pumpset at (Fazal Deewan No. 2 - Unique ID: 81206119)

Study & Investigation

Efficiency of existing water pumpset was tested by simultaneous measurements of flow, head & power and was found out to be 38%.

Recommended Action

Replacement of Pump with new PECO 12WC 3-Stage pumpset is recommended to get better efficiency. New energy efficient pumpset will have following impact:

- Negligible maintenance (during the first 3 years of its operation)
- Reduced electricity consumption and less operational hours.

Saving Assessment

Table 49: Saving & cost benefit for pumpset replacement

Parameters Parameters	Unit	Values
Design Flow of Existing Pump	m³/h	204
Design Head of Existing Pump	ft	
Design Motor Power of Existing Pump	kW	37
Measured Flow	m³/h	134
Measured Head	m	22.4
Measured Motor Power	kW	25.27
Pump Efficiency	%	38%
Existing Operational Hours	h	5.0
Proposed Pump Flow	m³/h	204
Proposed Head	m	46
Power Consumption of Proposed Pump	kW	28.0
Motor Size of Proposed Pump	hp	50.0
Operational Hours of Proposed Pump	h	3.3
Pump Operational Days	days	330
Efficiency	%	85%
Energy Required by Existing Pump	kWh/y	41,690
Energy Required by Proposed Pump	kWh/y	30,300
Saving Potential	kWh/y	11,390
Cost of Power (Grid)	US \$/kWh	0.16
Saving Potential	US\$	1,829
Investment	US\$	5,245
Simple Payback Period	months	34

Client Name	Punjab Municipal Development Fund Company (PMDFC)	Contract No.	PK-PMDFC-31821	2-CS-CQS
Assignment	Assignment No-II: Energy Audit & Management		Version	02
Municipal Committee	Kamalia, Punjab		Page 74 of 88	

7.1.6 High Priority Energy Efficiency Measure: Replacement of Pumpset

Description

Replacement of Pumpset at (MC office No. 2 (Park) - Unique ID: 81206122)

Study & Investigation

Efficiency of existing water pumpset was tested by simultaneous measurements of flow, head & power and was found out to be 35%.

Recommended Action

Replacement of Pump with new PECO 10MC 4-Stage pumpset is recommended to get better efficiency. New energy efficient pumpset will have following impact:

- Negligible maintenance (during the first 3 years of its operation)
- Reduced electricity consumption and less operational hours.

Saving Assessment

Table 50: Saving & cost benefit for pumpset replacement

Parameters Parameters	Unit	Values
Design Flow of Existing Pump	m³/h	102
Design Head of Existing Pump	ft	230
Design Motor Power of Existing Pump	kW	37
Measured Flow	m³/h	117
Measured Head	m	25.9
Measured Motor Power	kW	27.30
Pump Efficiency	%	35%
Existing Operational Hours	h	5.0
Proposed Pump Flow	m³/h	102
Proposed Head	m	37
Power Consumption of Proposed Pump	kW	13.4
Motor Size of Proposed Pump	hp	25.0
Operational Hours of Proposed Pump	h	5.7
Pump Operational Days	days	330
Efficiency	%	82%
Energy Required by Existing Pump	kWh/y	45,045
Energy Required by Proposed Pump	kWh/y	25,336
Saving Potential	kWh/y	19,709
Cost of Power (Grid)	US \$/kWh	0.16
Saving Potential	US\$	3,165
Investment	US\$	3,794
Simple Payback Period	months	14

Client Name	Punjab Municipal Development Fund Company (PMDFC)	Contract No.	PK-PMDFC-31821	2-CS-CQS
Assignment	Assignment No-II: Energy Audit & Management		Version	02
Municipal Committee	Kamalia, Punjab		Page 75 of 88	

7.1.7 High Priority Energy Efficiency Measure: Replacement/installation of Capacitors for Power Factor improvement.

Description

Replacement/installation of capacitors for power Factor (PF) improvement.

Study & Investigation

The power factor (PF) was measured using an energy analyzer during normal pump operation.

Recommended Action

Replacement/Installation of capacitors to improve Power Factor. The recommended capacitor size has been calculated for achieving a PF value of 0.9

Saving Assessment

Table 51: Financial Analysis of installation of capacitors for improvement of Power Factor

Sr. No.	Location	Unique ID	PF kVAR on each phase	Quantity	Unit Cost (USD)	Total (USD)
1	Nawaz Sharif Park	81206104-A	5.0	3.0	50	150
2	Nawaz Sharif Park	81206104-B	5.0	3.0	50	150
3	Nawaz Sharif Park	81206104-D	2.5	3.0	50	150
4	Islam Pura Chungi No. 6	81206115-B	5.0	3.0	50	150
5	Islam Pura Chungi No. 6	81206115-C	5.0	3.0	50	150
6	Islam Pura Chungi No. 6	81206115-E	2.5	3.0	50	150
Total						900

Client Name	Punjab Municipal Development Fund Company (PMDFC)	Contract No.	PK-PMDFC-3182	12-CS-CQS
Assignment	Assignment No-II: Energy Audit & Management		Version	02
Municipal Committee	Kamalia, Punjab		Page 76 of 88	

7.1.8 Low Priority Energy Efficiency Measure: Installation of Smart Flow Meters

Description

Installation of Smart flow meters at all pumps and disposals integrated with a smart DCS system

Study & Investigation

Currently there is no metering system at water supply sites. The consumption of water is distributed over the entire city based on demand. The absence of information at the input level is a constraint to make water management and water efficiency an ongoing activity in the city.

Recommended Action & Benefits

- It is recommended to install 30 smart water meters on all operational potable water and disposal pumps.
- DCS system will help in water data review, development of KPI, analysis of generation and consumption trends during different seasons and times of year.
- In the long term, the measure will help the GoPb tremendously if it intends to meter the water usage of its commercial and domestic consumers, and determine a water tariff (based on actual consumption).
- Overall reduction in water & corresponding energy consumption

Saving Assessment

It has been estimated that a minimum of 1 % savings in water production can be achieved by putting in place a water management system (actual savings achievable are 3-5%). In the long term, the measure may help the GoPb tremendously if it intends to meter the water usage of its commercial and domestic consumers and determine a water tariff (based on actual consumption). Other ancillary benefits of installing online monitoring system are timely detection of line leakages, sudden drop in pump discharge or pumpset efficiency, etc.

Table 52: Financial analysis of installation of Smart Meters

Parameters	Unit	Values	
Water Monitoring Saving	%	1.00%	
Annual Water consumption (Baseline)	m³/y	4,063,265	
Annual Water consumption (post-implementation)	m³/y	4,022,632	
Annual Water saving per year	m³/y	40,633	
Estimate of Investment (including the cost of the server)	US\$	30,000	

Client Name	Punjab Municipal Development Fund Company (PMDFC)	Contract No.	PK-PMDFC-31821	2-CS-CQS
Assignment	Assignment No-II: Energy Audit & Management		Version	02
Municipal Committee	Kamalia, Punjab		Page 77 of 88	

7.2 Energy Efficiency Measures for Streetlights

7.2.1 High Priority Energy Efficiency Measure: Installation of LEDs at all non-functional MC streetlights

Project

Installation of non-functional streetlights operated by municipality with LEDs along with photocell switches.

Study & Investigation

During the assessment it was observed that there are 1,980 streetlights are being operated by the municipality. Out of these, 1,852 were found to be non-operational. It was also observed that all of streetlights are manually operated.

Recommended Action

It is recommended to install LEDs at all non-functional MC operated streetlights along with photocell switches and energy meters for measurement of energy consumption. It is recommended to install 50-watt LED for streetlights installed at a height of 20 feet of more & 30-watt LED for the streetlight installed at a height of less than 20 feet. LED lamps will have less maintenance issues as compared to conventional ballast; also, the life of the lamp will be increased because of electronic ballast. It will improve visibility during night and foggy season and reduce electricity consumption.



Kamalia, Punjab



Page 78 of 88

Figure 30: Picture of proposed LED, Photocell switch and energy meter for streetlights

Saving Assessment

Municipal Committee

LED lamps will have less maintenance issues as compared to conventional tube lights and energy savers (CFLs), because they have longer operational life.

Automatic photocell switches will optimize the daily operational hours of streetlights resulting in electricity savings and cost of operation (no more dedicated person will be required for operation of streetlights).

Since this measure is for all non-functional lights hence no direct electricity savings could be quantified.

Table 53: Financial Analysis of Replacement of Non-functional Streetlights

Table 53: Financial Analysis of Replacement of Non-functional Streetlights				
Parameters		Unit	Value	
Number of nor	-functional streetlights	#	1852	
Number of nor	-functional streetlights (>20 feet)	#	0	
Wattage of pro	posed LED lights	Watt	50	
Cost of LED ligh	nt with fittings	PKR	53,873	
Number of nor	-functional streetlights (<20 feet)	#	1,852	
Client Name	Punjab Municipal Development Fund Company (PMDFC)	Contract No.	PK-PMDFC-318212-CS-CQ	
Assignment	Assignment No-II: Energy Audit & Management		Version 02	

Parameters	Unit	Value
Wattage of proposed LED lights	Watt	30
Cost of LED light with fittings	PKR	51,061
Total cost LED installation	PKR	94,564,972
Proposed number of photocell switches	#	8
Cost of photocell switches	PKR	1,000
Total cost of photocell switches	PKR	8,000
Upfront investment cost	PKR	94,572,972
Upfront investment cost	US\$	337,520
Annual Operating Electricity unit	kWh/yr	243,353
Annual Operating Cost	PKR/yr	10,950,876
Annual maintenance cost	PKR/yr	1,440,000
Monthly O&M Cost	PKR/month	1,032,573
Monthly diesel cost for operating fork lifter for two days	PKR/month	20,000
Monthly cost of renting Fork Lifter for two days	PKR/month	80,000
Miscellaneous Cost	PKR/month	20,000
Monthly maintenance cost	PKR/month	120,000

7.2.2 Medium Priority Measure: Replacement of existing MC operated inefficient streetlights with LEDs

Project

Replacement of inefficient streetlights (i.e. tube lights, CFL, Mercury light, sodium light, etc.) operated by municipality with LEDs along with photocell switches and energy meters.

Study & Investigation

During the assessment it was observed that there are 1,980 streetlights operated by municipality out of which 128 are operational. 113 of the operational streetlights were LEDs so they are not recommended for replacement.

Recommended Action

It is recommended to replace above mentioned streetlights with LEDs. It is recommended to install 50-watt LED for streetlights installed at a height of 20 feet of more & 30-watt LED for the streetlight installed at a height of less than 20 feet.

Saving Assessment

LED lamps will have less maintenance issues as compared to conventional tube lights and energy savers (CFLs), because LED has higher operational life.

Automatic photocell switches will optimize the daily operational hours of streetlights resulting in electricity savings and cost of operation (no more dedicated person will be required for operation of streetlights).

Table 54: Financial Analysis of Replacement of Inefficient functional Streetlights

Parameters	Unit	Value
Number of functional streetlights	#	4
Number of functional streetlights (>20 feet)	#	0
Wattage of proposed LED lights	Watt	50
Cost of LED light with fittings	PKR	53,873
Number of non-functional streetlights (<20 feet)	#	4

Client Name	Punjab Municipal Development Fund Company (PMDFC)	Contract No.	PK-PMDFC-31821	.2-CS-CQS
Assignment	Assignment No-II: Energy Audit & Management		Version	02
Municipal Committee	Kamalia, Punjab		Page 79 of 88	

Parameters	Unit	Value
Wattage of proposed LED lights	Watt	30
Cost of LED light with fittings	PKR	51,061
Upfront investment cost	PKR	204,244
Upfront investment cost	US\$	729
Annual Operating Electricity unit	kWh/yr	526
Annual Electricity Consumption of Existing Lights	kWh/yr	1,752
Financial Savings	US\$/yr	197
Payback	months	44

7.3 Energy Efficiency Measures for Buildings

7.3.1 High Priority Energy Efficiency Measure: Replacement of inefficient equipment in the buildings

Project

Replacement of inefficient equipment with new efficient equipment.

Study & Investigation

Following equipment are found to be inefficient and should be replaced with their more efficient counterparts.

Table 55: Replacement of inefficient equipment at office buildings

_	Table 55: Replacement of inefficient equipment at office buildings Sr. Type of Equipment Individual Total Baseline Proposed Wattage Overall Projected Individual Overall Cost of										
Sr.	Type of				Baseline	Proposed	Wattage	Overall	Projected		
No	Equipment	count	Capacity			Equipment		Wattage	Energy	Cost of	Proposed
			(Watts)	(Watts)	Consumption		Proposed	of			LEDs/Inverters
					(kWh/year)		Equipment		(kWh/year)	Equipment	
								Equipment		(PKR)	
					Slau	ghter House					
1	ILB	5	100	500	1,248	LED Bulb	13	65	162	350	1,750
*	ILD]	100	300	1,240	13 Watts	13	03	102	330	1,750
					Rai	mzan Bazar					
2	шр	1	100	100	250	LED Bulb	12	12	22	250	250
2	ILB	1	100	100	250	13 Watts	13	13	32	350	350
_						LED Bulb					
3	ILB	1	100	100	250	13 Watts	13	13	32	350	350
					Main	MC Buildin	g				
						LED Rod					
4	Tube Light	1	40	40	100	20 Watts	20	20	50	2,900	2,900
						LED Bulb					
5	ILB	1	100	100	250	13 Watts	15	15	37	350	350
						LED Bulb					
6	CFL	3	23	69	172	13 Watts	13	39	97	350	1,050
						LED Bulb					
7	ILB	1	100	100	250	13 Watts	13	13	32	350	350
						LED Rod					
8	Tube Light	2	40	80	200	20 Watts	20	40	100	2,900	5,800
						LED Bulb					
9	CFL	2	23	46	115	13 Watts	13	26	65	350	700
10	CFL	3	23	69	172	LED Bulb	13	39	97	350	1,050
						13 Watts					
11	CFL	2	23	46	115	LED Bulb	13	26	65	350	700
						13 Watts					
12	CFL	3	23	69	172	LED Bulb	13	39	97	350	1,050
						13 Watts					·
13	Tube Light	1	40	40	100	LED Rod	20	20	50	2,900	2,900
			-	-		20 Watts	-	-		,	,
14	CFL	3	23	69	172	LED Bulb	13	39	97	350	1,050
	<u> </u>	Ĭ				13 Watts			J .		2,000
15	CFL	1	23	23	57	LED Bulb	13	13	32	350	350
	U. L	-			3,	13 Watts			J-2	330	550
16	CFL	2	23	46	115	LED Bulb	13	26	65	350	700
10	CIL		23	70	113	13 Watts	13	20	05	330	700
10	CFL	2	23	40	115	13 Watts	15	20	05	350	700

Client Name	Punjab Municipal Development Fund Company (PMDFC)	Contract No.	PK-PMDFC-31821	2-CS-CQS
Assignment	Assignment No-II: Energy Audit & Management		Version	02
Municipal Committee	Kamalia, Punjab		Page 80 of 88	

Sr. No	Type of Equipment	Equipment count	Individual Capacity (Watts)		Baseline Energy Consumption (kWh/year)	Proposed Equipment	Proposed Equipment	Overall Wattage of Proposed Equipment	Projected Energy Consumption (kWh/year)	Cost of	Overall Cost of Proposed LEDs/Inverters
17	ILB	1	100	100	250	LED Bulb 13 Watts	13	13	32	350	350
18	Tube Light	16	40	640	1,597	LED Rod 20 Watts	20	320	799	2,900	46,400
19	CFL	10	23	230	574	LED Bulb 13 Watts	13	130	324	350	3,500
20	CFL	1	23	23	57	LED Bulb 13 Watts	13	13	32	350	350
21	ILB	1	100	100	250	LED Bulb 13 Watts	13	13	32	350	350
22	Tube Light	2	40	80	200	LED Rod 20 Watts	20	40	100	2,900	5,800
23	Tube Light	2	40	80	200	LED Rod 20 Watts	20	40	100	2,900	5,800
24	Window AC	1	5000	5000	12,480	Inverter 1.5 tons	1,452	1,452	3,624	143,000	143,000
25	Window AC	1	5000	5000	12,480	Inverter 1.5 tons	1,453	1,453	3,627	143,000	143,000
26	Window AC	1	5000	5000	12,480	Inverter 1.5 tons	1,454	1,454	3,629	143,000	143,000
	Total										512,950

Recommended Action

It is recommended to replace all inefficient equipment.

Saving Assessment

Table 56: Saving & cost benefit analysis

Parameters	Unit	Value
Average Operational Days for Building Lighting Equipment	days/year	312
Average Operational Hours for Building Lighting Equipment	Hours/day	8
Average Operational Days for Building Cooling Equipment	days/year	130
Average Operational Hours for Building Cooling Equipment	Hours/day	3
Energy consumption of inefficient Equipment	kWh/yr	44,304
Energy consumption of Proposed Equipment	kWh/yr	13,414
Energy Savings	kWh/yr	30,890
Unit cost of electricity	PKR/kWh	45
Annual cost savings	USD	4,961
Upfront Investment (including change in fixtures)	USD	1,831
Payback Period	Months	4

Client Name	Punjab Municipal Development Fund Company (PMDFC)	Contract No.	PK-PMDFC-31821	.2-CS-CQS
Assignment	Assignment No-II: Energy Audit & Management		Version	02
Municipal Committee	Kamalia, Punjab		Page 81 of 88	

8 Investment Estimate (including Material Specification/Quantities)

8.1 Potable Water Pump

The total investment estimate (including Material Specification/Quantities) of all the energy efficiency measures proposed for pumpsets to improve their efficiency and facilitate the public with uninterrupted supply of potable water throughout the year, are discussed in detail below.

8.1.1 Investment Estimate (including Material Specification/Quantities) for PECO 10 MC /4 Stages, 25hp Motor

	Pump Size	10 MC	/4 Stages		
Capacity		101.94 m3/hr		Max. O.D bowl	9.5 Inche
Speed		1450 rpm		I.D tubewell	-
Pump Input		25 HP		Length of suction pipe	
Prime Mover (SEM/DE)		25 HP		0	
, , ,				Length of bowl assembly	
				Length of column pipe	
				Length of top pipe	1 Ft
				Total length of column	1 Ft
Material Specifications					
Pump Assembly				Column Pipe assembly	
Bowls	Cast Iron			Column Pipe	Steel
Impellers	Bronze			Shaft	Carbon Steel
Wearing Ring	Cast Iron			Shaft Sleeves	S.S
Shaft	Stainless S	teel		Shaft Couplings	Steel
haft Sleeves	Bronze			Bearings	Rubber Lined
Bearing	Bronze			Bearings retainer	Cast Iron
				Column Pipe Coupling	Flanged
				Top Shaft	Stainless Steel
Component parts of each pumping unit					
Pump assembly of	5 stages with	h flow type impellers			
Column assembly of		with flanged joins	each 10 ft length	0 Sets	
•		,	and one top set	1 feet length	
Discharge head Inch	6		column shaft dia	0 mm	
lectric Motor vertical hollow shaft 25 HP/4 P	ole	'	1	included	
OWT with Discharge Head				included	
Mechanical installation within Pump House C	Inly			included	
Price of pumping unit as specified above			Price/Unit Rs	Rs:	908,547
			Sales Tax @ 17%	Rs:	154,453
			Total Cost of Pumpset	Rs:	1,063,000

Client Name	Punjab Municipal Development Fund Company (PMDFC)	Contract No.	PK-PMDFC-31821	2-CS-CQS
Assignment	Assignment No-II: Energy Audit & Management		Version	02
Municipal Committee	Kamalia, Punjab		Page 82 of 88	

8.1.2 Investment Estimate (including Material Specification/Quantities) for PECO 12 MC/3 Stages, 50hp Motor

	Pump Size	12 MC /3 Stages		
Capacity	20:	3.9 m3/hr	Max. O.D bowl	11.5 Inches
Speed		50 rpm	I.D tubewell	=
Pump Input		50 HP	Length of suction pipe	
Prime Mover (SEM/DE)		50 HP	8	
(,,			Length of bowl assembly	
			Length of column pipe	0
			Length of top pipe	1 Ft
			Total length of column	1 Ft
Material Specifications				
Pump Assembly			Column Pipe assembly	
Bowls	Cast Iron		Column Pipe	Steel
Impellers	Bronze	_	Shaft	Carbon Steel
Wearing Ring	Cast Iron		Shaft Sleeves	S.S
Shaft	Stainless Steel		Shaft Couplings	Steel
Shaft Sleeves	Bronze		Bearings	Rubber Lined
Bearing	Bronze		Bearings retainer	Cast Iron
			Column Pipe Coupling	Flanged
			Top Shaft	Stainless Steel
Component parts of each pumping unit				-
Pump assembly of	2 stages with flow type impellers			
Column assembly of	8 inshces I.D with flanged joins	each 10 ft length		
		and one top set	1 feet length	
		column shaft dia	38 mm	
Discharge Head Inch	8		with prelubrication tank	
Electric Motor vertical hollow shaft 50 HP/4 Pole			included	
DWT 12 MC	·	-	included	
Discharge head 8" with top shaft			included]
Price of pumping unit as specified above		6	-	T
		Price/Unit Rs	Rs:	1,256,140
		Sales Tax @ 17%		213,544
		Total Cost of Pun	npset Rs:	1,469,684

8.2 Investment Estimate (including Material Specification/Quantities) Streetlights

The total investment estimate (including Material Specification/Quantities) of all the energy efficiency measures proposed for streetlights to improve their efficiency and facilitate the public with uninterrupted lighting at night throughout the year, are discussed in detail in this section.

8.2.1 Investment Estimate (including Material Specification/Quantities) for High Priority EE Measure: Installation of LED at all non-functional MC Operated streetlights

Sr. No.	Туре	Model	Wattage	Luminous flux	Luminous Efficiency	Quantity Proposed	Unit Cost (PKR)	Total Cost (PKR)
1	LED	LED Cobra-head 30W	30	4200 Lm	140 Lm/Watt	1852	51,061	94,564,972
2	Accessories	Photocell switch				8	1,000	8,000
	Lun	npsum Price (P	YKR)					94,572,972
	Lum	npsum Price (L	JSD)					337,520

8.2.2 Investment Estimate (including Material Specification/Quantities) for Medium Priority EE Measure: Replacement of existing MC operated inefficient streetlights with LEDs

		•		•		<u> </u>		
Sr. No.	Туре	Model	Wattage	Luminous flux	Luminous Efficiency	Quantity Proposed	Unit Cost (PKR)	Total Cost (PKR)
1	LED	LED	30	4200 Lm	140 Lm/Watt	4	51,061	204,244
		Cobra-head						
Client Name		Punjab Municipa	l Development	Fund Compan	y (PMDFC)	Contract No.	PK-PMDFC-31	8212-CS-CQS
Assignment No-II:		: Energy Audit & Management				Version	02	
Municipal Committee Kamalia, Punjab							Page 83 of 88	

Sr. No.	Туре	Model	Wattage	Luminous flux	Luminous Efficiency	Quantity Proposed	Unit Cost (PKR)	Total Cost (PKR)	
		30W							
	Lumpsum Price (PKR)				204,244				
	Lun	npsum Price (l	JSD)					729	

8.3 Investment Estimate (including Material Specification/Quantities) Buildings

The total investment estimate (including Material Specification/Quantities) of all the energy efficiency measures proposed for buildings to improve their efficiency and facilitate the public throughout the year, are discussed in detail in this section.

8.3.1 Investment Estimate (including Material Specification/Quantities) for High Priority EE Measure: Replacement of inefficient equipment in the buildings

Sr. No	Proposed Equipment	Wattage of Proposed Equipment	Equipment Count	Overall Wattage of Proposed Equipment	Individual Cost of Proposed Equipment (PKR)	Cost of Proposed Equipment
1	LED Bulb 13 Watts	13	41	533	350	14,350
2	LED Rod 20 Watts	20	24	480	2,900	69,600
3	Inverter 1.5 tons	1452	3	4,356	143,000	429,000
		Lumpsum Price (PKR)				512,950
		Lumpsum Price (USD)				1,831

Client Name	Punjab Municipal Development Fund Company (PMDFC)	Contract No.	PK-PMDFC-31821	.2-CS-CQS
Assignment	Assignment No-II: Energy Audit & Management		Version	02
Municipal Committee	Kamalia, Punjab		Page 84 of 88	

9 Summary of Energy Efficiency Measures

MC Kamalia's annual energy consumption is 1,313,448 kWh which is mainly in the form of electricity (water supply, buildings & streetlights) and fuel for vehicles. The study has helped in successfully identifying resource and energy efficiency improvement measures which will help:

- Yield annual savings of US\$ 21,125 with an estimated investment of US\$ 400,998
- Reduce electricity consumption by approx. 131,537 kWh
- Reduce GHG Emissions by 66 tCO₂/y

Client Name	Punjab Municipal Development Fund Company (PMDFC)	Contract No.	PK-PMDFC-3182	12-CS-CQS
Assignment	Assignment No-II: Energy Audit & Management		Version	02
Municipal Committee	Kamalia, Punjab		Page 85 of 88	

10 Annexures

Annexure 1: PEAK / OFF PEAK TIMINGS of FESCO

Season	Peak Timing	Off-Peak Timing
Dec to Feb	5 PM to 9 PM	Remaining 20 hours
Mar to May	6 PM to 10 PM	-do-
Jun to Aug	7 PM to 11 PM	-do-
Sep to Nov	6 PM to 10 PM	-do-

Client Name	Punjab Municipal Development Fund Company (PMDFC)	Contract No.	PK-PMDFC-31821	2-CS-CQS
Assignment	Assignment No-II: Energy Audit & Management		Version	02
Municipal Committee	Kamalia, Punjab		Page 86 of 88	

Annexure 2: List of Energy Audit Equipment

Sr. No.	Name	Picture	Function	Туре	Model	Manufacturer
1	Ultrasonic Flow Mater – Tubewell	20.135	Measurement of Flow Rate (m3/sec)	Contact Type	SL 1168P	Sitelab
2	Ultrasonic Flow Mater – Disposal Station		Measurement of Flow Rate (m3/sec)	Contact Type	PF-D550	Micronics
3	Energy Analyzer	Cl. Ch. Ch.	Measurement of Electrical Parameters (V,A,Hz,kW,kVA,kvar,PF)	Non-Contact Type	DW-6195	Lutron
4	Digital Tachometer	500 ·	Measurement of Shaft Rotation (RPM)	Non-Contact Type	MS6208B	Mastech
5	Infrared Thermometer		Measurement of Temperature (°C)	Non-Contact Type	62 mini	Fluke
6	Vibrometer		Measurement of Acceleration, Velocity & Displacement (Hz)	Contact Type	GM63B	Benetech
7	Pressure Gauge		Measurement of Fluid Hygienic Pressure (bar g)	Contact Type	EN 877-1	Wika

Client Name	Punjab Municipal Development Fund Company (PMDFC)	Contract No.	PK-PMDFC-31821	.2-CS-CQS
Assignment	Assignment No-II: Energy Audit & Management		Version	02
Municipal Committee	Kamalia, Punjab		Page 87 of 88	

Sr. No.	Name	Picture	Function	Туре	Model	Manufacturer
8	Sonic Water level meter		Measurement of water level depth	Non-Contact Type	200 U	Ravensgate
9	Ultrasonic Thickness Gauge		Measurement of thickness of delivery pipe	Contact Type	TM-8812	Landtek
10	Water level Probe		Measurement of water level depth	Contact Type	N/A	Local

Client Name	Punjab Municipal Development Fund Company (PMDFC)	Contract No.	PK-PMDFC-31	3212-CS-CC
Assignment	Assignment No-II: Energy Audit & Management		Version	02
Municipal Committee	Kamalia, Punjab		Page 88 of 88	